





# PPP4BROADBAND ULTRAFAST PRIVATE DBO MODEL

Final Version, November 2013

Jointly for our common future







## **CONTENT TABLE**

Introdu	ction5
1. DE	FINITION AND DELIMITATION OF PRIVATE DBO PPP MODEL7
2. UL	TRAFAST TECHNOLOGY SPECIFICS: ADMINISTRATIVE AND TECHNOLOGICAL
REQUIR	EMENTS
2.1.	Minimal requirements for the mapping process11
2.2.	Technical design of the output14
2.3.	Quality of the output
3. PR	DJECT OUTPUT DEFINITION 16
3.1.	Project description16
3.2.	Technical description of the investment in infrastructure
3.3.	Project objectives
3.4.	Socio-economic objectives
3.5.	Contribution to the achievement of the Operational Programme
3.6.	Risk mitigation
3.7.	Assessment matrix
3.8.	Feasibility
4. PPI	P4BROADBAND MODEL RISK ALLOCATION63
5. PPI	P4BROADBAND MODEL CBA 66
5.1.	Financial analysis
5.2.	Socio-economic analysis
5.3.	Risk and sensitivity analysis
5.4.	Analysis of the environmental impact
5.5.	PPP4Broadband treatment based on ESA9596
6. PPI	P PROJECT TENDER PREPARATION
6.1.	PPP4Broadband procurement model97
6.2.	PPP4Broadband detailed project time plan97
6.3.	PPP4Broadband draft contract100
7. PPI	P PROCUREMENT PROCESS101







7.1.	Procurement notice & Shortlisting	101
7.2.	Procurement process	101
7.3.	Tender documentation	102
8. SO	URCES	103







## **Authors**

## Slovenia:

- Goran Živec, Tomaž Živec; Vahta d.o.o
- Nina Sega, Stanko Šalamon; ICT Technology Network Institute

## Slovakia:

- Tina Igličar, Jan Kubalik; Agency for Innovation and European Cooperation
- ISM Systems, s.r.o.
- MUZSLAI Üzletviteli Tanácsadó Bt.

## Former Yugoslav Republic of Macedonia:

• Andrijana Bogdanovska Djurovic, Branko Djurovic; Center for Knowledge Management

## **Bulgaria**:

• Nikolay Madzharov, Georgi Tsanev; Technical University of Gabrovo

## Greece:

- Ioannis Kostopoulos; Patras Municipial Enterprise for Planning and Development S.A.
- Petros Ganos; Region of Western Greece

## Romania:

• Valentin Florescu, Gabriela Florescu; National Institute for Research and Development in Informatics ICI – Bucharest

## Austria:

- Michael Brickmann, Wolfgang Schabereiter; FH JOANNEUM Univerity of Applied Sciences.
- Birgit von Maurnböck; Von Maurnböck e. U

## Hungary:

- Zsuzsa Pintér, <u>Orsolya</u> Szaplonczay; INNOSKART Nonprofit Business Development Ltd.
- Zoltán BEKE, Judit Anna SZABÓ; Mortoff IT Consulting and Services Ltd.

## Serbia:

• Marija Stancu Mirosavljev, Predrag Pivarski; Vojvodina ICT cluster







## Introduction

## Background

Quality infrastructure is the key element to development of the regions in order to attract investors, entrepreneurs and also to improve the quality of life of citizens. Broadband is such kind of infrastructure, however, we can still identify significant gaps in the coverage, capacity and quality.

Broadband should be provided mainly by private providers. Rural areas, specified by low density of population, are not attractive for private providers and are considered as areas of market failure. In these areas the public partner role in the infrastructure development and deployment is needed. The public sector, especially in times of austerity measures, often lacks capacity to solve the Broadband gap in rural areas, thus there is the need for the cooperation between private and public actors.

The objective of PPP4broadband project is to boost the Broadband infrastructure development, especially in rural areas, by leveraging public funds and capacities with private ones. During our work we address 4 objectives:

- 1. **TO DEVELOP INNOVATIVE TOOLS:** Research of 9 innovative and customized PPP4Broadband models to be used in each country across South-East Europe. Our objective is to bring to the Public procurer useful tools which will significantly simplify the design of Broadband infrastructure project as well as the PPP procurement procedure.
- 2. **TO ESTABLISH SUPPORTING INFRASTRUCTURE:** Establishment of PPP4Broadband Centre of Excellence in each participating country will build the supporting infrastructure for Public procurers. PPP4Broadband models will simplify the entire procedure. However, the tools themselves are not enough and they have to assure additional knowledge and support provided by the above mentioned Centres of excellence.
- 3. **TO PROVE THE CONCEPT:** To prove the usability of the PPP4Broadband concept is an essential step at the end of our publicly funded work. In order to test the concept we selected pilot areas in 3 countries: Greece, Romania and Former Yugoslav Republic of Macedonia.
- 4. **TO CREATE AWARENESS AND BUILD CAPACITY:** These two objectives are essential for the success of the PPP4Broadband concept. Since the initiator of the PPP procurement is the public actor, we are targeting a series of promotion, awareness-raising and training activities for public actors under this objective.







## Aim of the document

This document discusses one of the possible models for designing a public-private partnership (PPP) for the development of broadband projects. Some parts of the document are related to the rules that apply to the member states of the European Union but are suggested as a good practice also to others.

The readers are invited to use this document as a template, by filling in specific content in the spaces marked in the document and subsequently deleting the descriptive texts that are present in the model only to assist the user while filling in the content.

Some parts, necessary for the completion of the document, are specific to national legislations and rules. Users should turn to consultants and/or to the National centres of excellence on broadband topic to complete the model and to make it executable in an individual state.

Some parts of the content that are common to all PPP models are discussed in a separate document, *Guidelines for PPP models,* developed in the earlier stage of the PPP4Broadband project.







## 1. DEFINITION AND DELIMITATION OF PRIVATE DBO PPP MODEL

There is a great variety of definitions for PPP available worldwide. The contents and objectives may vary according to the country-specific background and the specific interests of the individual author. Some academic and industrial practitioners still regard the definition of PPP as being very ambiguous. In some cases, the term public-private partnership describes a wide range of arrangements whereby government responsibilities are outsourced to commercial partners and risk is shared between the public and private sectors to bring about desired outcomes in areas associated with public policy.

As one example, the official definition of PPP by the "Federal Report on PPP in Public Real Estate, Part I: Guideline", commissioned by the German Federal Department of Transportation, Construction and Real Estate (BMVBW) in 2003, is as follows:

"The term PPP refers to a long-term, contractually regulated cooperation between the public and private sector for the efficient fulfilment of public tasks in combining the necessary resources (e.g. know-how, operational funds, capital, personnel) of the partners and distributing existing project risks appropriately according to the risk management competence of the project partners".

In addition, there are four main characteristics of PPP:

- efficiency gained through appropriate sharing of risks and responsibilities; the public sector retains mainly sovereign tasks and the private sector bears those for implementation;
- lifecycle and private investment as crucial elements of PPP's incentive structures;
- long term contractual relationship; and
- innovation, in particular through output specification, service levels and payment mechanisms as a new way of describing the services to be supplied.

One of the major objectives of PPP is to transfer tasks and responsibility for the provision of the infrastructure to the private sector in order to gain efficiency, cost reliability and financial security. The traditional procurement of public infrastructure and its related services has given way to the private sector assuming responsibility for design, construction, operation, management, maintenance and finance, with the public sector as the customer or, sometimes, as the direct user, paying for the provision of a service. The public sector, nevertheless, should not lose its sovereign task such as assessing and determining infrastructure needs, monitoring and supervising an efficient and competitive procurement system and assuring all required environmental and safety standards in the service delivery.

The principal aim of PPP here is to involve the private sector in the provision of public services shifting the role of the public sector from the owner and provider to purchaser and guardian of the interests of the public. It is driven by the belief that the public sector should focus on its core functions, leaving the private sector to perform those functions which it can often do more cost







effectively and efficiently. One of the key political drivers behind the PPP is the desire to improve the nation's infrastructure and to support public services without placing undue strain on scarce public funds and without having to increase taxation.

## **PRIVATE DBO**

## SHORT DESCRIPTION

The private design, build and operate (DBO) model involves a private sector organisation receiving some level of public funding (often a grant) to assist in its deployment of a new network offering open wholesale access. Critically, in this model the public sector has no specific role in the ownership or running of the network but it may impose obligations relating to either of these in return for the funding.

## ADVANTAGES OF PRIVATE DBO MODEL

- It is more suitable for funding widespread deployments than the bottom-up model, as the public funding (grant) can be given to an established commercial operator to deploy and operate the network.
- It imposes only a limited burden on the public sector which is not involved in the running of the network. This in turn can lead to faster deployment compared to other funding models.
- It has a number of advantages for the private operator, particularly because the ownership of the network assets is likely to prove valuable in the long term.

#### DISADVANTAGES OF PRIVATE DBO MODEL

- It is essential that the available funding is sufficient to attract interest from private operators as significant funding may be required to make a viable business case for deployment, especially in rural areas.
- As the Managing Authority has limited on-going control, the social benefit that the public sector is looking for may be restricted if the private operator has little interest in delivering social benefit and instead focuses on generating a financial return (although this can be offset by the terms of the agreement).

The private operator will be exposed to more risk in this model; in other models (where the public sector continues to have more of a stake) the private entity continues to share some portion of financial exposure with the public sector throughout the project. An additional risk premium will be included by potential private partners when they determine the funding requirements for the project.

Overall, the private DBO model should be used for larger-scale investments than the bottom-up model, where sufficient funding is available to attract interest from operators to work in rural areas,







and where the operations (and risk) of the network can be effectively transferred to an operator with little on-going control from the Managing Authority.

The private DBO model has been used by one of the example projects:

• **eRegio, North Karelia, Finland** (and its successor Broadband for all in Eastern and Northern Finland): a grant was used to fund the backhaul and core network serving the FTTH network built using a bottom-up model. The grant provided for the eRegio project was only sufficient to attract interest from a single local operator.

A private DBO approach features in the composite funding model of this example project. Public funding is given to a telecoms operator as a grant for it to build the core infrastructure.

However, the backbone that is built has to reach within 2km of each house, with the lastmile access being financed by individual households (i.e. a bottom-up approach). The ongoing "Broadband for all in Eastern and Northern Finland" project was launched to create demand, give information and manage/co-ordinate the broadband promotion and operations between neighbouring regions in eastern and northern Finland. The project receives funding for its high-speed broadband investments from the Finnish government and EU agriculture funding. The Finnish government has reserved 66 million EUR of State aid, and 25 million EUR will be received from the EU (agriculture funding) for the whole of Finland. The basic financing model is that around one third of the funding is State or EU aid, another third comes from a local municipal fund, and the final third is from the telecoms operator that is responsible for building the network. Municipalities have to pay 8%, 22% or 33% of the cost of their investments, depending on their financial capacity and according to criteria defined by the government. The predecessor project, eRegio, used the ERDF mechanism for investment projects that were launched while it was underway. In most cases half of the finance came from the municipality and half from the ERDF, although investment was sometimes also received from private telecoms operators. All normal State aid rules were followed, with Finland having to notify the EU of the model being used.

For the "Broadband for all in Eastern and Northern Finland" project, the Regional Council gave the permit for the grant money through a public procurement which followed appropriate EU procurement regulations. The overall project was divided into relatively small lots (1–3 lots per municipality for each of the 14 municipalities under Regional Council of North Karelia). This was due to smaller lots being seen as easier to manage and also a way of keeping the lots relatively inexpensive, to allow smaller operators the chance to bid.

In the case of the eRegio project, 11 lots were offered, but the only bids received were from a single local telecoms operator (a similar situation was seen across the rest of Finland's projects). The national telecoms operators were not interested in the rural projects despite







the available funding, and this led to a lack of competition in the process. It was felt that local telecoms operators are more willing to wait longer for payback (as their focus is on maintaining their reputation among the local population, rather than on meeting the needs of shareholders), and will apply for grants that the national players are not interested in. Due to the problems with the lack of competition, the Regional Council is now looking at the option of awarding grants to local co-operatives (made up of local residents and businesses) to fund the backbone network (and so effectively make the entire project bottom up). The co-operative would build and own the network and make an agreement with a telecoms operator to operate it.

The telecoms company that wins each project has to provide a guaranteed 30 years of service on the network. One of the Regional Council's jobs, together with the municipalities, is to check that the network is running in accordance with the agreement, though it has no specific tools to use in this task. The majority of monitoring comes through customer feedback. When problems are highlighted, a flag is raised with the Finnish regulator (FICORA) to apply penalties.

Source:

http://ec.europa.eu/regional\_policy/sources/docgener/presenta/broadband2011/broadband2011\_en.pdf Guide to broadband investment 2011,







## 2. ULTRAFAST TECHNOLOGY SPECIFICS: ADMINISTRATIVE AND TECHNOLOGICAL REQUIREMENTS

The following chapter is mandatory for EU member states but is recommended as a good practice also for the others.

The main issue in this part of the document is related to the general rule that regular market/economic activity should not be harmed by employing public financial sources. To be short, the regulations about public aid allow public intervention only in cases of market failure. The market failure identification process differs in terms of obligations, based on the chosen capacity of the network.

## 2.1. Minimal requirements for the mapping process

The distinction between white, grey and black areas for NGA (and Ultrafast) networks is not a simple task. While the definition for white and black areas is clear, there is more trouble with the grey area definition as the reader will see in the following section. The process of defining the areas (white, grey and black area) is called mapping.

To avoid problems with (State aid) compatibility related to the internal EU market under Article 107(3)(c) of the EU Treaty, the distinction between 'white', 'grey' and 'black' areas is relevant and should be used as defined in the Guidelines for financing broadband (2013/C 25/01).

## Different standards to justify public interventions in these geographical areas

For the purpose of identifying the geographical areas as white, grey or black as described below, the aid granting authority needs to determine whether broadband infrastructure exists in the targeted area. In order to further ensure that the public intervention does not disrupt private investments the aid-granting authorities should also verify whether private investors have concrete plans to roll out their own infrastructure in the near future. The term 'near future' should be understood as referring to a period of 3 years. The 3-year period would start from the moment of publication of the planned aid measure. If the granting authority takes a longer time horizon for the deployment of the subsidised infrastructure the same time horizon should also be used to assess the existence of commercial investment plans.

To verify that there are no private investors planning to roll out their own infrastructure in the near future the aid granting authority should publish a summary of the planned aid measure and invite interested parties to comment.

The risk exists that a mere 'expression of interest' by a private investor could delay the delivery of broadband services in the target area if subsequently such investment does not take place while at the same time public intervention has been postponed. The aid granting authority could therefore







require certain commitments from the private investor before deferring the public intervention. These commitments should ensure that significant progress in terms of coverage will be made within the 3-year period or for the longer period foreseen for the supported investment. It may further request the respective operator to enter into a corresponding contract which outlines the deployment commitments. This contract could foresee a number of 'milestones' which would have to be achieved during the 3-year period. In this regard, an operator should be able to demonstrate that within the 3-year period it will cover a substantial part and reporting on the progress made. If a milestone is not achieved the granting authority may then go ahead with its public intervention plans. This rule applies both for basic, NGA and ultrafast networks.

## White areas

'White areas' are those where there is no broadband infrastructure and it is unlikely to be developed in the near future.

## Grey areas

'Grey areas' are those where one network operator is present and another network is unlikely to be developed in the near future. The mere existence of one network operator does not necessarily imply that no market failure or cohesion problem exists. If the operator has market power (monopoly) it may provide citizens with a suboptimal combination of service quality and prices. Certain categories of users may not be adequately served or, in the absence of regulated wholesale access tariffs, retail prices may be higher than those charged for the same services offered in more competitive but otherwise comparable areas or regions in the country. If, in addition, there are only limited prospects that alternative operators enter the market, the funding of an alternative infrastructure could be an appropriate measure.

In practice, market failures often demonstrate a situation where some users in the area have broadband connectivity, while the others don't. This kind of "spotty" coverage is the example of an inadequately served area.

On the other hand, in the areas where there is already one broadband network operator subsidies for the construction of an alternative network could distort market dynamics. Therefore, State support for the deployment of broadband networks in 'grey' areas is only justified when it can be clearly demonstrated that a market failure persists. A more detailed analysis and a thorough compatibility assessment will be necessary.

#### **Black areas**

When in a given geographical zone there are or will be in the near future at least two broadband networks of different operators and broadband services are provided under competitive conditions







(infrastructure-based competition), it can be assumed that there is no market failure. If only one infrastructure is present, even if this infrastructure is used — via unbundling (LLU) — by several electronic communication operators, such situation shall be considered to be a competitive grey area. It is not considered a 'black area' within the meaning of the EU Guidelines (see link below). Accordingly, there is very little scope for State intervention to bring further benefits. On the contrary, State support for the funding of the construction of an additional broadband network with comparable capabilities will, in principle, lead to an unacceptable distortion of competition, and the crowding out of private investors. Accordingly, in the absence of a clearly demonstrated market failure, the Commission will take a negative view of measures to fund the roll-out of an additional broadband infrastructure in a 'black area'.

## NGA and Ultra-fast shades of grey

The definitions in this section apply both to NGA and ultra-fast networks as the Guidelines for financing broadband (2013/C 25/01) distinguish mainly between basic and all the rest in terms of mapping requirements.

## White NGA and Ultra-fast areas

For the purpose of assessing State aid for ultrafast networks, an area where ultra-fast networks do not at present exist and where they are not likely to be built within 3 years by private investors, should be considered to be a white area. This area is eligible for State aid provided that other compatibility conditions have been fulfilled.

## Grey NGA and Ultra-fast areas

A grey area is an area where only one ultra-fast network is in place or is going to be deployed in the next 3 years, and where there are no plans by any operator to deploy the network in 3 years' time. In assessing whether other network investors could deploy additional ultra-fast networks in a given area, an account should be taken of any existing regulatory or legislative measures that may have lowered the barriers for such network deployments (access to ducts, sharing of infrastructure, etc.).

If only one infrastructure is present, even if this infrastructure is used — via local loop unbundling (LLU) — by several electronic communication operators, such situation shall be considered to be a competitive grey area. It is not considered as a 'black area' within the meaning of the Guidelines for financing broadband (2013/C 25/01).

The same company may operate separate fixed and wireless ultra-fast networks in the same area but this will not change the 'colour' of such area.

State intervention in such areas carries a high risk of crowding out existing investors and distorting competition.







## Black NGA and Ultra-fast areas

If at least two ultra-fast networks of different operators exist in a given area or are going to be deployed in the next 3 years, such an area should be considered a 'black' area. State support for an additional publicly funded, equivalent network in such areas is likely to seriously distort competition and is incompatible with the internal market under Article 107(3)(c) of the TFEU.

In 'black ' areas, such intervention could only be allowed if the 'step change' is proved on the basis of the following cumulative criteria:

- a) the existing or planned networks do not reach the end-user premises with fibre networks;
- b) the market situation is not evolving towards the achievement of a competitive provision of ultra- fast services above 100 Mbit/s in the near future by the investment plans of commercial operators;
- c) there is expected demand for such qualitative improvements.

In light of the Digital Agenda objectives, in particular achieving 50 % penetration to Internet connections above 100 Mbps, and taking into account that especially in urban areas there may be higher performance needs compared to what commercial investors are willing to offer in the near future, public intervention could exceptionally be allowed for NGA networks able to provide ultrafast speeds well above 100 Mbps.

In other words, such funding would have to lead to a significant, sustainable, pro-competitive and non-temporary technological advancement without creating disproportionate disincentives to private investments.

## 2.2. Technical design of the output

Because of the requirements of technological neutrality technical design of the outputs can be defined only as needed capacities and desired network topology (tree structure, mesh structure, ring structure, etc.). Network delay (processing, queuing, transmission, propagation delays) or latency need to be defined but again they are technology dependent.

Open-access networks have big specifics deriving from the fact that many data traffic flows converge through the same active equipment unless it is of collocations type. QinQ capabilities advances multicast and strict VLAN isolation functionalities must be required.







## 2.3. Quality of the output

Quality of outputs is the result of two groups of factors:

- Design/topology/technology choices about the network (redundant connections, ring topology, failover software protections etc.)
- Operational decisions (How many people will be assigned to problem solving; how quick they will respond, etc.)

We can discuss the general requirement (like availability 99.8 %) at the point of defining the desired quality; however, we must be aware of the fact that higher availability induces higher operational costs. It is wiser to use prospected availability of the network as one of the evaluation criteria. Different levels of a service level agreement (SLA) are usually contractually granted on top of the basic network performance. By defining network capacities (as defined in overall specification we do not necessarily grant the bandwidth) as it is common for telecommunication networks to have traffics with different quality of service (QoS) levels. It is important that the network supports QoS.







## 3. PROJECT OUTPUT DEFINITION

## 3.1. Project description

## Provide a description of the project in the text box. Extend the text box as necessary.

## Sample content

The importance of the broadband infrastructure is internationally confirmed by the activation of various advanced countries which take initiatives to develop appropriate broadband infrastructure, adapt an alternative way to develop their economy and overcome any "technological barriers" of their citizens. Apart from providing basic services to citizens and businesses there are various reasons for the public sector to decide to invest in broadband, whether to develop networks or provide services. The most important reasons are: promotion of economic development, revenue increase, services in suburban and rural areas, e-government services, public security services and applications that make efficient routine services provided by local or regional authorities.

The basic idea of this project is the development of fibre optic broadband infrastructure in suburban and rural areas, and depending on the case, either by the construction of new networks in rural areas or by the expansion of existing networks (Broadband Metropolitan Area Networks, BMAN) in suburban areas. In particular for the second case it is significant to exploit the large number of BMAN that have been developed in municipalities, using the fibre optic technology as the "communication avenue" for the next decades. While high-bandwidth access is common in population-dense areas, remote areas sometimes lack acceptable access levels. Existing copper networks in most cases cannot be upgraded, as a result of physical limitations due to attenuation with the increasing length of the local loop.

Regarding fibre, especially the high construction costs within the remote and rural areas where no high-speed Internet access is available are at odds with the actual depreciation periods of the investment projects. The project will focus on "white areas", where there is no broadband infrastructure and it is unlikely to be developed in the near future. In some areas depending on the geographical area and the coverage of the project, "grey areas", where one network operator is present and another network is unlikely to be developed in the near future, may be included.

The project is expected to substantially contribute to the following objectives:

- Adequate broadband coverage of white remote areas, in order to gradually achieve the goal
  of "total broadband coverage" set in the Digital Agenda 2020. The high population coverage
  should be considered as a key priority in the short term, but the broad geographical
  coverage is also critical in order to achieve access to broadband services for the total
  population by 2020.
- Ability to provide reliable and affordable broadband service to end users (in terms of speed, quality and price). In particular, the services should be comparable to those provided at more advantageous areas, thereby minimizing the risk of creating a new "broadband gap" in







the future.

- Development of a strong and durable in-time network infrastructure that could support the medium-term and long-term goals of penetration, as well as the anticipated gradual increase of speed of service, according to Agenda 2020, with confidence to the initial investment. Providing a long-term solution that will have the ability of upgrading and evolution over time.
- Substantial capacity to encourage competition and prevent any single provider from acquiring special advantages over others. Sufficient State control of the operating principles of the network.
- Encouraging and facilitating existing network providers to choose and implement their own strategy with regard to possible additional private investment in these regions.

The main scope of the project is to extend broadband coverage to underserved communities, and the financing approach is to encourage the private sector to develop rural broadband infrastructure. According to the international experience, independent of the national strategy for the deployment of the fibre optic infrastructure, there may be an involvement of the regional and local authorities in relevant issues; either in developing the policy and strategy to be adopted (especially in rural and suburban areas), or in seeking subsidies, or in forming partnerships with telecom operators, etc. In places where building an FTTx infrastructure with wide coverage is not seen as viable and the private sector is reluctant to invest, there is a clear role for the local government to support and facilitate, and possibly (co-)invest in the deployment of such networks. That does not mean, of course, that local governments should be elevated to telecom operators. Their role only lies in facilitating the deployment of open access infrastructure and ensuring that all can use them to offer telecommunication services. There are several ways in which local government can be involved in the deployment of FTTx networks, ranging from just enabling and facilitating others to do it, to building a totally public network. But in most cases a more balanced approach is used where the public and private sector partners work together to build the FTTx infrastructure. The local government forms a kind of cooperation with the private sector. This happens because in most cases, and especially in rural areas, such an investment is not justified for the private sector, and some public funding is needed. Similarly, the local government or the public sector in general, cannot spend so much money on a single project. The way forward is to form a public-private partnership that can stand on the fund (both public and private) to build the infrastructure. In most cases the partnership may lease the infrastructure to network or service providers in order to balance the investment.

Also in most cases, the infrastructure is neutral, which means that it is available for a reasonable price to all that request it, including service providers that may offer their services (including Internet access) to the citizens. This is usually a requirement for the building of the broadband infrastructure due to the public co-financing. In order to ensure fair competition, the infrastructure has to remain neutral and has to be offered at a cost-oriented rate to all.

There is no single model that suits every situation, and a Managing Authority must consider the pros







and cons of each model and how it might fit the Authority's current situation. Five investment models (Private DBO, Public DBO, GOCO, PPP Joint-Venture, Bottom-up) that have potential use for broadband projects in Europe will be studied.

The main focus is the construction of sustainable high-capacity fibre networks to the customer (citizens and businesses). Broadband access is intended to stimulate the development of services, applications and content while providing a safe speed broadband access to Internet, modern online public services, electronic government (e-government), electronic learning services (e-learning), electronic health services (e-health), dynamic environment for electronic business (e-business), secure information infrastructure, mass availability of broadband access at competitive prices, benchmarking progress and dissemination of good practices.

Additionally, according to the "EU Guidelines for the application of State aid rules in relation to the rapid deployment of broadband networks", the new subsidised network must respect the compatibility conditions, which are the following:

- Detailed mapping and analysis of coverage
- Public consultation
- Competitive selection process
- Most economically advantageous offer
- Technological neutrality
- Use of existing infrastructure
- Wholesale access
- Wholesale access pricing
- Monitoring and claw-back mechanism
- Transparency
- Reporting
- Fair and non-discriminatory treatment

## **EXPECTED CONTENTS AND SPECIFIC NOTES:**

The objective of this section is to "sell" a project idea and provide the most important information about the project. The scope of this section is only to present an executive - predominantly nontechnical - summary of the project and its context. Detailed technical information should be provided later, repetition of the information should be avoided and detailed information should be presented in the relevant sections below. Please make sure that all the information presented is consistent across the application and associated documents. Please also keep the same structure and wording, particularly with regard to the project components, contracts etc.

## Project description should include information on:

- **Sector addressed** by the project, the beneficiary region/county (including the beneficiary region/county and the population).
- **Project concept** scope of the project and its costs, type of infrastructure to be built. Make it







clear and specific if it concerns basic and/or next generation broadband or if a hybrid solution is envisaged. Type of services to be offered should be generally described (keep details for the next section);

- **Current situation on broadband in the project area** with a particular focus on problems and gaps. Show that this project is designed to solve the problems and gaps described and to which extent. Please make sure that the scope of the project is adequate and proportional to the problems identified.
- Rationale for the project: refer to the Digital Agenda / national and regional broadband strategies. Mention that the proposed project is consistent with / designed to contribute to the above mentioned national and EU targets. If applicable, underline that the network is designed to be "future-proof" and can meet future demands. Refer to the relevant Operational Programme, related eligibility and selection criteria.
- Information on the location of the project (including relevant maps of foreseen infrastructure vis-à-vis the mapping of white, grey and black areas). Alternatively, reference that maps are provided in following sections, or consider to attach the maps as an annex, in case the material provided is too extensive to be included in the text.

Where the project is a phase of an overall project provide a description of the proposed stages of the implementation (explaining whether they are technically and financially independent) in the text box. Extend the text box as necessary.

## **EXPECTED CONTENTS AND SPECIFIC NOTES:**

The term "phase" in this context is applicable in cases where larger infrastructure project is divided in smaller sub-projects according to functional units.

A "Project" as such can be defined as a series of economically indivisible tasks related to a specific technical function and with identifiable objectives (ref. EC CBA Guide, p. 18): "half a bridge is not a project". A project is technically independent if it is possible to produce a functionally complete infrastructure and put it into operation without dependence on other, subsequent projects (although it may happen that it will not be fully utilized just yet). EC Guidance is not clear what is meant by financial independence of the project, but it may be interpreted as a situation where it is possible to identify sufficient financial sources and allocate them to the project without conditions (e.g. funding available only in case if some other phase or stage of the overall project is implemented).







What criteria have been used to determine the division of the project into phases? Describe these criteria in the text box. Extend the text box as necessary.

## **EXPECTED CONTENTS AND SPECIFIC NOTES:**

Plausible reasons for the division of the project into phases or stages need to be provided. This may include: stage of the project development cycle (e.g. for some parts of the project the documentation is already in advanced stage while for others activities are lagging behind due to some difficulties, like unresolved environmental concerns), administrative capacity (division of the project in manageable, less risky packages), financial affordability (available funding), operational reasons (avoid too many disturbances), other.

Please provide a clear identification of these packages or a Work Breakdown Structure (WBS). The WBS is a core project management tool that decomposes the project into deliverables, smaller project packages and its corresponding activities, setting the foundation for the further planning and implementation. According to standard project methodologies it can be product or process (generic life cycle phases) based.

In general the practice of dividing the project into phases depends on the industry. In the case of capital intensive projects which require construction works (as it is the case with the deployment of broadband in rural areas) the best practice in project management<sup>1</sup> recommends the use of **product-based work packages**. The recommendation applies regardless of the model or technology deployed.

Special care should be devoted to the possibility of artificial splitting of the project (so called salamislicing). This may be done to avoid certain thresholds which are applied in the environmental impact assessment, in the approval process or in the procurement.

If the object of analysis is not clearly identified, raising questions about artificial or unmotivated phasing, there is a risk of delays in the approval process.

<sup>&</sup>lt;sup>1</sup> Ibid, p.119







## 3.2. Technical description of the investment in infrastructure

Describe the proposed infrastructure and the work for which assistance is being proposed specifying its main characteristics and component elements in the text box. Extend the text box as necessary.

## **EXPECTED CONTENTS AND SPECIFIC NOTES:**

This section needs to present the preferred option and needs to be detailed enough to allow judgement about:

- Consistency with the project's needs and objectives;
- Cost benchmarking;
- Compliance with the technical regulations, standards and agreements.

## Technical description should include:

- **Description of the locations** for the implementation map(s) if not already provided in another section;
- Design standards / specifications;
- The **network design and topology assumptions** and the reasons behind it should be clearly explained (e.g. the geography of the region, the services finally rendered, etc.);
- The **description of each project element** (e.g.: network management centre; fibre optic networks, backbone / distribution nodes, etc.), which should be as specific as possible;
- How the **project meets the requirement** of not overlapping with the existing infrastructure, open access, wholesale access, technology neutrality
- The **outcomes of the mapping process** (Black-Grey-White areas) vs. the scope of the project should be presented;

This section should also include a concise presentation of any relevant operational aspects. For example, if the project foresees an organizational division of the public administration network, please provide such explanation.

The level of detail provided in this section has to be balanced. As already pointed out it should only be a summary of the technical and financial details provided in the design and feasibility documents, no the in-depth description which is already provided in other documents.







In respect to the work involved, identify and quantify the key output indicators and, where relevant, the core indicators to be used. Fill it in the text box. Extend the text box as necessary.

## Sample content

## The key output indicators are the following:

- Average network delay. The delay of a network specifies how long it takes for a bit of data to travel across the network from one node or endpoint to another. It is typically measured in multiples or fractions of seconds. Delay may differ slightly, depending on the location of the specific pair of communicating nodes. Although users only care about the total delay of a network, engineers need to perform precise measurements.
- Average network jitter. Jitter is the undesired deviation from the true periodicity of an assumed periodic signal in electronics and telecommunications, often in relation to a reference clock source. Jitter may be observed in characteristics such as the frequency of successive pulses, the signal amplitude or phase of periodic signals. Jitter is a significant and usually undesired factor in the design of almost all communications links. In clock recovery applications it is called timing jitter. Jitter can be quantified in the same terms as all time-varying signals, e.g., RMS, or peak-to-peak displacement. Also like other time-varying signals, jitter can be expressed in terms of spectral density (frequency content).
- **Download/upload ratio**: Upload speed is the speed at which the data can go from your computer and be sent to the internet. Download speed is the speed at which data can be downloaded from the internet to your computer. In the past, as most users were using the content that resided somewhere in the core internet, the download speed was acceptable to be many times bigger than the upload speed. With recent applications (cloud storage, for example) the upload speed is becoming more and more important. By setting the rules about the D/U ratio, there is a risk to break the technology neutrality rule. Therefore, the approach of not announcing a download speed bigger than a specified ratio in comparison to the upload speed is a good approach (even if download can be higher, the announced speed should be at maximum a certain multiple of upload to prevent the end-user misunderstanding). A Danish good practice set the acceptable D/U ratio to 2:1.
- Capacity to the end user: Capacity to the end-user can be set as an output indicator and is
  usually expressed in megabits per second. It usually regards download speed (from network
  to the end user) and should be combined with the previous point. Attention must be paid to
  the difference between GRANTED capacity and MAXIMUM capacity. In commercial terms
  the maximum capacity is usually communicated to the users with no or little granted
  capacity due to the oversubscription of upstream links. Granted capacity is usually reserved
  to business-to-business connectivity, often linked to the so-called SLA (Service level







agreement) contracts. This issue is becoming more and more important, as always-on enduser services are more and more popular. The big question is also for which part of the network the capacity is stated. Usually the operators declare the capacity only for the last part of the network (between the user and his access node), but the user experience is usually heavily impacted also from the capacity (shortage) of the connectivity from the access node towards the core networks.

Functionality: by defining the functionality to the end user that the network must offer we can usually ensure the validity through time (setting speed becomes obsolete in a few years' time). It's common to set as requested the triple-play functionality, with the possibility for the end user to have 2 (or more) concurrent HD streams, interactivity with video content, and similar. Scalability (increasing functionality in the future) can also be requested. If functionality, in combination with scalability, is reasonably set, then technological neutrality should not be a problem.

## **EXPECTED CONTENTS AND SPECIFIC NOTES:**

Key output indicators are main physical quantities of infrastructure produced with the project which can be simply measured. List in a table format the main physical indicators (as required by the Managing Authority). For examples, see table below.

Core indicators are defined in Annex 1 of Working document No. 7 of the EC Indicative Guidelines on Evaluation Methods: Reporting on core indicators for the European Regional Development Fund and the Cohesion (see http://ec.europa.eu/regional\_policy/sources/docoffic/2007/working/wd7\_indicators\_en.pdf).

Key output indicators – Examples (reduce or expand as necessary)

Project Elements: Selective Collection				
Physical Indicators	Unit value	Initial baseline	Target indicator	
Network Management Centre	Units			
Backbone network	Km			
Distribution network	Km			
Backbone nodes	Units			
Distribution nodes	Units			







Main beneficiaries of the infrastructure (i.e. target population served, quantified where possible). Fill in the text box. Extend the text box as necessary.

## **EXPECTED CONTENTS AND SPECIFIC NOTES:**

Present (e.g. in a table form) the population benefiting from the project (in total and broken down by municipality and/or other administrative units in % of total population of the region), the number of institutions/businesses, and number of white/grey/black areas. Beneficiaries will also include third party operators that obtain wholesale access to the infrastructure thus built.

Main beneficiaries are those who benefit most from the project. It is recommended to explain what type of benefit they will enjoy and to quantify the number of the final beneficiaries as much as possible. Identification of the main beneficiaries should be consistent with the demand analysis and CBA (main impacts of the investment should be analysed and monetized in CBA).

Give details on how the infrastructure will be managed after the project is completed (i.e., public management, concession, other form of PPP). Fill the text box. Extend the text box as necessary.

## **EXPECTED CONTENTS AND SPECIFIC NOTES:**

If the construction phase of the project is delivered through PPP explain main arrangements of the PPP as requested in the Application form (selection process for private partner, structure of PPP, duration of the contracts (specifying what would happen after termination), infrastructure ownership arrangements, technical provisions (performance based contract), risk allocation arrangements, etc.). Indicate if the renewal of the contract is foreseen by the end of the project implementation.







The selection process of the private partner should be public and transparent and should consider the financial, technical and managerial capacities of the organisation to undertake and fulfil its part of the obligations.

## 3.3. Project objectives

Current infrastructure endowment and impact of the project - Indicate the extent to which the region(s) is/are at present endowed with the type of infrastructure covered by this application; compare it with the level of infrastructure endowment aimed for by target year 20......(i.e., according to the relevant strategy or national/regional plans, where applicable). Indicate the foreseeable contribution of the project to the strategy/plan objectives. Specify potential bottlenecks or other problems to be resolved. Fill in the text box. Extend the text box as necessary.

## Sample content

There are many correlations between broadband development and the development of the state. Some of them are:

- For each percentage point increase in broadband penetration the employment rate is projected to increase by 0.2 to 0.3 percent per year. Source: The Effects of Broadband Deployment on Output and Employment: A Cross-sectional Analysis of U.S. Data. Robert Crandall, William Lehr and Robert Litan, the Brookings Institution
- An increase in broadband penetration rate by 10 % raises annual growth in per-capita GDP by 0.9 to 1.5 %. Source: Broadband Infrastructure and Economic Growth, 2009. Nina Czernich Oliver Falck, Tobias Kretschmer and Ludger Woessmann
- According to the U.S. Department of Commerce, between 1998 –2002 communities that gained access to broadband service experienced an employment growth increase of 1% to 1.4%, a business establishment increase of 0.5% to 1.2%, and a rental value increase of 6%.

In March 2010 the European Commission prepared the strategy for smart, sustainable and inclusive growth known as the Europe 2020 Strategy, which is aimed at finding a way out of the economic crisis and preparing the EU economy for the future. One of the flagship initiatives of Europe 2020 to stimulate progress is the Digital Agenda for Europe. The objective of this initiative is to stimulate Internet access and use by all European citizens, particularly with measures to support digital literacy and accessibility of digital content.

For monitoring the progress in achieving the key objectives of the Digital Agenda, a list of core indicators (Benchmarking Digital Europe 2011–2015) was adopted; they are calculated by national statistical offices in the harmonised survey on the ICT usage in households and by individuals.

## **EXPECTED CONTENTS AND SPECIFIC NOTES:**

When specifying the problems that can be resolved with the project the Application should focus on







the broadband-related infrastructure, not on the overall infrastructure endowment in the region/country.

The requested information to be provided in this section:

- Description of the problems and/or bottlenecks existing in the project area (e.g. lack of infrastructure or access to the infrastructure, high prices, low quality services etc.). Where possible the description of the problems should be quantified, e.g. by providing information on (i) existing infrastructure (e.g. white grey black areas); (ii) existing supply of the broadband services in the country (e.g. bandwidth available, price levels).
- **Mapping of the project area** (including the methodology and maps) should be carefully presented here to justify the need and objectives;
- **Reference to the objectives** of the European (Digital Agenda) and national/regional strategic Broadband Plans;
- **Reference to the contribution of the project** to meet these objectives. In this context, general and specific objectives of the project should be presented, as well as its main impacts and how the project fits into the regional/national/international strategies.

## Project Objectives - Example:

"The project aims at tackling the lack of necessary broadband coverage by creating wholesale broadband network in those areas of the country/region which currently lack broadband infrastructure and where there are no plans for coverage in the near future. The main objectives of the project are as follows:

- Development of the information society in the region and the reduction of the digital divide (the gap between people with access to ICT and those with very limited or no access at all);
- Increased attractiveness/competitiveness of the region;
- Contribution to competition in the telecommunication sector;
- etc."

The following information should be provided, preferably in the table form:

- (i) specific project objectives/targets;
- (ii) current situation,
- (iii) project impacts and
- (iv) project outputs (see examples below).

Project objectives should be always linked to the specific objectives of the national/regional Broadband strategy and it is also recommended to specify the contribution of the project to the Digital Agenda (quantify targets: e.g. the objective is to reach [X]% of households and [X]% of businesses with traditional and/or broadband infrastructure).







Item	Target	Current situation and constraints	Project Output	Impact

## Project Impacts - **Example** (reduce or expand as necessary)

ltem	Target	Current situation and constraints	Project Output	Impact
	Ensure [x] % coverage	Currently [x] of population does not	[X] km of	Increase broadband
Broadband	in urban and rural	have access to broadband.	distribution network	coverage from current [X]%
access	areas by 2013	At present, basic broadband is	for the purpose of	to [X]%
		available in urban areas, while in the	wholesale	
		rural area there is practically no (or	broadband access	Enable access to online
		only very limited) infrastructure		services and information to
		available which results in		[X]% of population currently
		prohibitive costs for last mile		digitally excluded
	Ensure that, by	Currently [X] of population has access	[X] km of next	Increase services coverage
Next	2020 [x]% of	to NGA services	generation networks	from current [X]% to [X]%
Generation	population has access		for the purpose of	
Broadband	to internet speeds of		wholesale access	Enable access to NGA that
Access	above			would meet the
	30 Mbps and [x]			requirements of the future
	% of households			services
	subscribe to internet			







## 3.4. Socio-economic objectives

Indicate the project's socio-economic objectives and targets. Fill in the text box. Extend the text box as necessary.

#### Sample content

## <u>Community</u>

- Information as being a part of the services for the public
- Better access to information for all inhabitants
- More efficient public services
- Improving the standard of living
- Closing of digital gaps regarding education, gender and income

#### Education and Skills

- Improving education and skills of children and adults

## Employment and economy

- Improving availability of online services
- Enhancement of competition in the telecommunications services markets
- Innovative exploitability of new digital technologies
- Strategic importance for economic and social growth
- Job opportunities for young people
- Improvement of competitiveness and innovation
- Attract inward investments
- Prevent relocation of economic activity

#### <u>Environment</u>

- Improving environmental sustainability by reducing the need to travel
- Improving the management of buildings
- Improving energy savings

#### Equality and inclusion

- Empowering the "voiceless"
- Equal opportunities within the digital knowledge community
- Connecting isolated individuals and communities
- Tackling social exclusion

#### Finance and income

- Saving money through online shopping for goods and services







## Healthcare

- Reducing the costs of providing health and social care services
- Improving the outcomes of health and social care services
- Improving the speed of transmitting medical images

## Wellbeing

- Improving people's quality of life and social wellbeing
- Reducing the time spent commuting facilitating greater social interaction

## **EXPECTED CONTENTS AND SPECIFIC NOTES:**

Usual socio-economic objectives for broadband projects are (examples):

- "Bridge the digital divide" by connecting areas with not sufficient broadband connectivity
- Improving the availability of online services (e.g. e-commerce);
- Improving the standard of living (e.g. teleworking);
- Improving education (e.g. online trainings, lifelong learning);
- Improving access to information;
- More efficient public services (e-government);
- Improving the Business environment;
- Attracting new businesses, sustaining the existing ones;
- Enhancing the growth of rural tourism, real estate, agriculture or other dominant industries in the region;
- Enhancing the competition in the telecommunication services market.

The emphasis is on socio-economic aspects of the project, meaning which economic outcomes generated by the project may be enjoyed by the society. Note that socio-economic objectives should be correlated with economic benefits presented in one of the following sections.







## 3.5. Contribution to the achievement of the Operational Programme

Describe how the project contributes to the achievement of the priorities of the Operational Programme (provide quantified indicators where possible). Fill in the text box. Extend the text box as necessary.

Indicator	Unit	Project contribution to achievement of OP objectives
Provision of e-health services		The ability to access information on healthcare is often listed as a major reason for obtaining access to the Internet. The availability of better health-related information has led to an improvement in the perception of healthcare in both the USA and Canada. In the Nuenen project in the Netherlands, the initial concept for the project was driven by a local housing company's wish to install e-health services, including video communications, in new-built homes for the elderly and disabled.
Increase e-health service users penetration		
Improved contact with community and family		A number of social researchers have concluded that the Internet promotes contact with friends and family, and allows people to maintain contact with people who share similar interests. Indeed in the OnsNet example, recent research demonstrated that the project had helped to promote social cohesion among members of the co-operative.
Remote working		Access to ICT enables flexible working practices, in terms of both time and location. This provides benefits for both employers and employees (e.g. parents with young children, who may be unable to work away from home, can now join the workforce). The introduction of remote working is one way in which the Rural Development Programme in Sweden may achieve its objective of promoting entrepreneurship, employment and helping to sustain Sweden's sparse rural population.
Increase numbers of remote workers		







Education and lifelong learning	While there is little evidence that e-learning is likely to replace traditional face-to-face interaction between teaching staff and students, increased ICT penetration can provide large sections of the community with the opportunity to engage in long-term, informal learning.	

## **EXPECTED CONTENTS AND SPECIFIC NOTES:**

Here a very specific reference to the Operational programme should be made. This includes identification of the priority axis and comparison with quantified indicators where possible.

Describe the project contribution to OP objectives preferably in a table format. (reduce or expand as necessary)

#### OP INDICATORS – Priority Axis [X]

Indicator	Unit	Project contribution to achievement of OP objectives
OP Objective 1:		
Output Indicator 1.1		
Output Indicator 1.2		
OP Objective 2:		
Output Indicator 2.1		

## 3.6. Risk mitigation

As a general rule the risk in a PPP project is distributed between the partners according to their participation in the investment; however, as the public partner has no or a small possibility to influence the private partner's decisions, this could pose some serious risks on the public side. Depending also on national regulations maximum care must be taken to reduce the possibility for the public partner to bear operational debts.







Other emerging risks from the partnership include:

- Risk of losing property rights limitations on how the private partner can exercise property on the network must be set;
- Risk of covering financial operating costs has to be defined in the PPP contract;
- Risks associated with the financial capacity of the private partner to serve its overall operations; i.e. the private partner may go bankrupt. Special care must be given to (it depends on national regulation) the procedures on how the concession for running the network will be re-assigned and what happens with the rights of the initial private partner (the rights of the private partner are considered immaterial assets).

## 3.7. Assessment matrix

The assessment matrix for the Private DBO PPP model is as follows:

Risk category	Description	Consequence	Mitigation
Affordability pre-	Design and	Large degree of	Could create an added
assessment	construction are fully	control over the	layer of bureaucracy (to
	handed over to a	network infrastructure	allow public control),
	private sector	on the private side.	possible unfavourable
	organisation.		contents within the
			contract.
Risk allocation and	The risks have to be	Public sector retains a	Imposes obligations on
management pre-	borne also by the	degree of control.	the public side.
assessment	public.		
Bankability	Private operators	Less risk on the public	Lower potential of return
	could invest on the	side.	for private investors due
	basis of great financial		to low risk.
	stability.		
Business model pre-	Single contract is	100 % control on the	Reduced incentive for
assessment	awarded to a private	private side as the	some private companies
	sector organisation,	owner of the network.	to invest due to long-
	public sector retains		lasting return on
	ownership and some		investment.
	control.		







Value for money	Leverage of stability of	High level of control,	May impose
pre-assessment	the Managing	may attract private	unfavourable constraints
	Authority and the	investors, widespread	on the operation of the
	commercial and	coverage achievable.	project.
	technical acumen of	Reduces the costs of	
	the private sector	resources, increases	The contents of the
	achievable on a long-	output due to	contract have to be
	term basis.	common activity of	carefully checked to
		public and private	reduce operation costs.
		sector.	

## 3.8. Feasibility

Provide a summary of the main conclusions of the feasibility studies. Fill in the text box. Extend the text box as necessary.

## **EXPECTED CONTENTS AND SPECIFIC NOTES:**

The purpose of this section is to assure the funding agency (EC, or the National authorities of the non-EU agencies) that the best possible solution to the problem was sought and found. When preparing documentation for the so called "decision-to-proceed" milestone (or a funding request to bank or funding agency - EU) we usually deal with one option only. The results of the Analysis should provide evidence that the best option of the project was chosen, and that it is (i) desirable from a socio-economic point of view; (ii) consistent with the operational programme and other Community/ National policies; (iii) in need for co-financing. Based on the information presented and their own experience, the evaluators have to be able to form an opinion whether the best option was chosen or not.

It is recommended to list and summarize all pre-feasibility and feasibility studies that were produced in the process of the project initiation and development. This includes not only feasibility studies but also some previous studies and surveys from respectable and reliable sources.

Please refer to the results of the feasibility studies when presenting the results regarding the analysis







of the alternative solutions briefly indicating the main conclusions with regards to the following aspects:

- System analysis: availability of the infrastructure/services vs. needs/demand of different customers groups;
- Technological issues, i.e. description of the technology chosen, specifically the information on technology neutrality, open access and wholesale provisions;
- Organisational and management structure requirements for the project.

Give precise references if ERDF, Cohesion Fund, ISPA or other Community assistance is/was involved in financing of the feasibility studies. Fill in the text box. Extend the text box as necessary.

## **3.8.1.** Demand analysis - Only if applicable – <u>mandatory only in cases of Availability-based PPP</u> <u>models</u>

Provide a summary of the demand analysis, including the predicted utilisation rate on completion and the demand growth rate. Fill the text box. Extend the text box as necessary.

## Sample content

The Internet, and more specifically broadband Internet, has become an integral part of the broader economy. Since the digital or information economy incorporates computer processes, telephony, information storage and use, hardware, and software, however, it is challenging to separate out the Internet's contribution to the economic growth and well-being.

Broadband access is viewed as necessary to fully utilize the Internet's potential. As the Internet economy has matured, more applications now require higher data transmission rates, even in the case of simple shopping websites. In a recessionary economy a number of Internet activities - including job searches and home businesses - may become more critical especially for rural households and businesses. Areas with low population size, locations that have experienced persistent population loss and an aging population, or places where population is widely dispersed over demanding terrain generally have difficulty attracting broadband service providers. These







characteristics can make the fixed cost of providing broadband access too high, or limit potential demand, thus depressing the profitability of providing service.

Rural communities have invested in the digital economy, though equal access across the rural-urban landscape is questionable. Rural and farm households are almost as likely as urban households to use the Internet, but are less likely to use broadband. Rural businesses are less likely than urban businesses to use the Internet. Broadband access is less prevalent in rural areas than in more densely populated areas. Broadband provision follows a geographical pattern strongly tied to population size and the urban-rural hierarchy. Lack of broadband is most strongly associated with low population size in the area. Rural Internet users have less in-home broadband access, and this is likely due to its higher cost and limited availability in rural settings.

It is well known that more activities are shifting to the Internet. Some of these activities have great potential value for the rural economy. Education programmes and offerings - primary, secondary, higher education, and continuing education - have become richer on the Internet. Telework is becoming a more practical option for workers and businesses. Some medical services may lend themselves readily to the Internet environment, with the potential cost savings for rural residents and medical clinics that offer in-situ services not otherwise readily available in rural settings. Rural businesses are adopting more e-commerce and Internet practices, enhancing economic vitality and expanding market reach. Individuals are using the Internet to get involved with their communities. An interesting study "The socio-economic impact of bandwidth (SMART No. 2010/0033)" was prepared for the European Commission DG Communications Networks, Content & Technology by Analysis Mason Limited and Tech4i2 Limited (<u>http://ec.europa.eu/digital-agenda/en/news/study-socio-economic-impact-bandwidth-smart-20100033</u>).

The results of this study showed that large parts of European countries can expect to have fixed networks deployed on a commercial basis by private operators. In particular, existing cable networks can provide widespread coverage within some countries, especially due to the costeffective way that these networks can be upgraded to DOCSIS3.0. FTTP is likely to be deployed to the least extent (due to the high costs of installing new duct and large amounts of fibre) and shows a wide range of viable coverage levels. However, FTTC is very often viable to a much greater extent, and FTTC networks will help to provide effective infrastructure competition to the cable networks. In Central & Eastern Europe, commercially driven roll-outs will be able to provide FTTP or FTTC to 31% of households by 2020. Also, in this study the following estimation is stated: the weighted average coverage of 30Mbit/s broadband in Central & Eastern Europe in 2020 from commerciallyviable terrestrial deployments will be 91% while the equivalent figures for 100Mbit/s broadband will be 38%. These results indicate that terrestrial deployments by the commercial sector can be expected to deliver the bulk of this coverage but some further policy intervention is likely to be required to achieve 100% coverage using terrestrial technologies (similarly, some public funding may be required to make the construction and launch of a 30Mbit/s broadband satellite covering Europe viable). By 2020, the weighted average take-up of services on 100Mbit/s capable







technologies in Central & Eastern Europe will be 22%. This is a long way short of the Digital Agenda for Europe (DAE) target of 50% of households subscribing to 100Mbit/s+ services by 2020, indicating that further policy interventions and further funding are likely to be required in order to achieve the target.

Finally, three scenarios are presented for the calculation of the level of funding that may be required to achieve the 100Mbit/s take-up target: (a) "Do nothing (base case)": represents no policy intervention from the Commission, (b) "Modest intervention": 5% reduction in relevant deployment costs and (c) "Major intervention": 10% reduction in relevant deployment costs. In the modest intervention scenario, the combination of the public funding and private sector investment leveraged by the public funding lifts the 100Mbit/s coverage to 61% (compared to 50% in the do nothing scenario) and take-up to 34% (compared to 26% in the do nothing scenario). In the additional activities scenario, a further 50 billion EUR of public investment leveraging a further EUR107 billion of private investment and increases coverage to 82% but still only results in 47% take up. This is because the public investment in infrastructure is assumed to be made only until overall take-up reaches 50%. In some countries 50% take-up is achieved (and therefore no further investment in infrastructure is made) but in other countries, take-up within covered areas is so low that even with 100% fixed NGA coverage, overall take-up on 100Mbit/s networks does not reach 50%. One way to increase the take-up further would be to subsidize the price to consumers of 100Mbit/s service. An estimation of a 10% subsidy in the years between 2017 and 2020 on the cost of services on 100Mbit/s capable networks would raise the overall take-up by 3%, thus meeting the DAE target. The cost of providing such a subsidy would be 12 billion EUR.

## **EXPECTED CONTENTS AND SPECIFIC NOTES:**

Provide a reference to the demand model in the Feasibility Study. Include a summary of the methodology applied to assess the future demand. Outline the assumptions made on the baseline values and the expected trends.

The demand analysis should provide trends of the past demand with projections of future developments (forecast). This is a prerequisite for the correct design of the project components, the subsequent financial and economic assessments, and a main determinant of their quality.

The presentation should be concise (not the whole chapter of the FS is needed, but only the main assumptions and results of the demand analysis).

The demand analysis of the present situation should be based on the inventory of the market (e.g. black, grey and white areas). Forecast should refer to national or international benchmarks of take up in areas where there is Internet/ Broadband access and the services to be offered by the beneficiary/operator.

The presentation of the existing market situation should provide an overview of the demand and







supply side issues, including summary of the type, scope and quality of services provided with existing infrastructure, accompanied with the pricing policy in place and the demand from final users, elements that justify the project inception.

The existing market situation can be described by providing information, and/or evidence of the following:

- Limited infrastructure that could be used for the delivery of broadband services;
- Low-level take-up of broadband services;
- Limitations in the current quality of services provided or services not available in the region concerned;
- Lack of true competition;
- Limited access, and in some areas no access, to carrier's carrier data transmission services and to the passive infrastructure;
- High prices in the market / low affordability of the final customers;
- Limited effectiveness of market regulations and their restricted impact on the pace of competition development and, thus, on the scope and quality of services;
- No prospects in the foreseeable future to attract private investments in the area of broadband infrastructure;
- Market comparison of prices; and
- Operators existing in the market and services offered.

At the same time please indicate in the demand forecast:

- A general demand model as well as a summary of the methodology applied;
- Expected growth rate during the project horizon including the socio-economic context: structure and distribution of the population urban/rural, households/commercial users, special geographical/topographical features in the region, etc.;
- Assumptions on the future types of services and analysis of required bandwidth;
- Anticipated level of tariffs and the role of the National regulator in the price control;
- Anticipated structure of revenues generated by the project; and
- Anticipated market share.

#### 3.8.2. Options considered

Outline the alternative options considered in the feasibility studies. Fill in the text box. Extend the text box as necessary.







#### **EXPECTED CONTENTS AND SPECIFIC NOTES:**

The section aims at identifying investment alternatives along with their key features. The rationale behind it is to prove why the selected option is the best available from the identified alternatives.

The following approach and description is recommended for this section:

- 1. List the options considered in the FS at the strategic/system level, technological and operational level;
- 2. Present a comparison table against the criteria used in assessment of the alternative indicating the preferred option.

As provided in the Feasibility study, it is strongly recommended to use the following steps to demonstrate how the options have been identified, analysed and classified/ranked:

### 1. Identification of alternatives:

The alternatives should be realistic and identified based on compliance with fulfilment of the project objectives and national and EU-targets for the intervention (EU 2020 targets, eliminating digital divide etc.). Identification of the alternatives will normally start at the level of National / Regional Broadband strategy, which should provide general criteria to be followed at the project level.

If possible, aim at presenting three to four different alternatives (counting the Business as usual (BAU) as a scenario).

Note that the alternative analysis should be carried out on incremental basis, i.e. by assessing the difference between (i) scenario with 'a project'; and (ii) scenario without the project (do nothing or, in some cases, do minimum).

#### 2. Feasibility Analysis:

The Feasibility Analysis aims at assessing the identified alternatives. It is strongly recommended to do the same in a table format, presenting the advantages and disadvantages of each alternative, displaying the potential economic, regulatory, technology and management aspects of each solution. An analysis and ranking of the options can be made by using the following indicators (indicative list only):

a) Strategic dimension of the alternatives covering:

- Compliance with and fulfilment of national strategies;
- Compliance with and fulfilment of EU-objectives;
- Cost-effectiveness of each solution; and
- Socio-economic impact (who would benefit from the project).

b) Technological dimension of the alternatives covering:

• Adequacy of the technological aspects of the options in order to maximize the coverage, up-







take and sustainability (future-proof) of the network solution

c) Organizational dimensions of the alternatives covering:

• Advantages and disadvantages of alternative business models for the implementation, indicating which one that is best suited for the Beneficiary.

d) Environmental dimensions of the alternatives covering:

• Environmental quality standards, the potential effect on Natura 2000 sites, etc. (this section must be compatible with section F).

e) Financial and Economic dimensions of the alternatives covering:

Comparison based on the least cost analysis or economic cost-benefit analysis and a ranking
to show which is the one with the lowest cost, or the highest economic net present value. All
assumptions made on costs/benefits in the analysis of the alternatives should be identical
with the ones used in the subsequent (full) CBA of the project (for the selected option). An
option analysis not including a quantitative analysis of costs (and possibly economic benefits)
may not be accepted.

3. Option selection:

Once the qualitative and quantitative analysis presented in the preceding sections has been made, it is possible to rank the different alternatives selecting the most suitable and feasible option. The public entity needs to provide a justification of its choice.

# 3.8.3. PPP4Broadband model affordability

There are many business models that can be applied to broadband projects - Europe has been particularly creative in this regard. Basically, they are divided in two groups, one that does not include state aid, ant the other that does.

# No aid

Under several circumstances a given measure will not be considered State aid. Regarding broadband cases, the main reasons adduced by Member States or the Commission to refrain from examining a public measure under the light of State aid rules, are the qualification of the broadband project as:

- 1. public or general infrastructure,
- 2. a compensation for the provision of Services of General Economic Interest,
- 3. a behaviour consistent with the Market Economy Investments Principle by the State
- 4. a self-provision measures by the Public Administration and
- 5. de minimis aid.

However, these cases are in general quite exceptional and subject to a rather restrictive interpretation by the Commission.







#### Public infrastructure

Public infrastructure is characterized as being needed to provide a service that falls within the responsibility of the State towards the general public and is limited to meeting the requirements of that service. Moreover it should be a facility that it is unlikely to be provided by the market because it is not economically viable. It should be thus analysed from the outset if the type of infrastructure is actually deployed by private parties, which would automatically exclude the qualification as public infrastructure.

So far, the Commission does not exclude the possibility that a broadband project might fall into the definition of public infrastructure, yet almost no such case has ever been the object of a decision. Indeed, the possibility of considering a broadband project as a public infrastructure case is not explicitly mentioned in the Broadband Guidelines and it does not seem to be an issue with regards to its revision. However, Paragraphs 60 and 61 of the Guidelines state that "civil works... (which are not) 'industry or sector specific' but (are) open to all potential users, and not just electronic communications operators...fall outside the scope of article (107(1))". According to the personal opinion of some members of the Commission's DG COMP "the infrastructure argument appears ...tenable only if limited to basic civil works and passive elements such as ducts and dark fibre in unserved areas". The Guidelines are however not exhaustive when analysing the conditions for the existence of public or general infrastructures. It is therefore useful to refer to some of the cases in which this question has arisen.

Moreover – and the Guidelines don't mention this important fact – it should be a facility that is unlikely to be provided by the market itself, and the way it is operated should not selectively favour any specific undertaking. This was not the case in the two aforementioned projects.

By means of example, the Commission made references to infrastructures in the transport sector which are open to all potential users on equal and non-discriminatory terms – yet without defining the concept of "all potential users" – and which are not provided (constructed and/or managed) by the market on purely commercial terms. The Commission noted in the first case that fibre networks such as the MANs are actually deployed by market operators. The fact that the conditions of deployment which the Irish Government sought were not met by the existing fibre networks was in this sense irrelevant in the Commission's view. The same argument was used to refuse the existence of a public infrastructure in the Appingedam case. Indeed, this project as we will see later, did not even fulfil the conditions for exemption under article 107 (3) and was therefore not approved by the Commission already stated that it was difficult to envisage applications or services for citizens and businesses which could not be deployed using broadband services delivered over the existing networks. The project thus duplicated market initiatives. The presence of a fixed line operator (KPN) and of a major cable operator (Essent) both serving the whole of Appingedam was therefore proof that the provision of a local access network could not be considered as a task of a public authority.







As far as we are aware, there has been only one case in which the Commission has – partially – accepted the argument of the building up of a public infrastructure to exempt a measure from being caught by Article 107 (1). The case concerned a notified modification of an approved scheme whose primary objective was to support necessary investments to ensure broadband services in rural and remote areas of Saxony where there were no or insufficient broadband services available and where there were no plans for coverage in the near future (therefore "white areas").

Whereas general civil works carried out by the municipality and the concomitant permission granted for network operators to deploy at their own costs ducts and passive infrastructure are covered by the definition of general infrastructure and do therefore not involve State aid, the assessment and conclusion reached by the Commission is different when it is the municipality itself who places the ducts and the passive network elements.

As for the other constellation, State aid can arise for the use of the duct infrastructure, i.e. when the public authorities make these facilities available to undertakings (electronic communication operators) without adequate remuneration for the costs of the construction and the use of the ducts. As the scheme does not require that a cost adequate remuneration should be paid, the provider will have an advantage by being able to use a ducts infrastructure, which normally represents a significant part of his investment costs. Although the competitive tender tends to reduce the amount of financial support required, it will still offer operators the possibility to offer services prima facie at lower prices than if they had to bear the costs themselves.

The Commission considers the use of the ducts also to be selective as this possibility is only granted to certain undertakings falling under the scheme and selected by the tender procedure. In that regard, the Commission draws again attention to paragraph of the Broadband Guidelines which regards civil works carried out by the State not to constitute State aid as long if it is not "industry or sector specific".

# Compensation for the provision of Services of General Economic Interest (SGEI)

Use of public resources might not constitute State aid also in relation to the funding of a SGEI.22 The ECJ has indicated that compensation for costs that result from public service obligations fall not within the scope of article 107 (1) of the Treaty, provided the Altmark criteria are fulfilled. Contrary to the public infrastructure argument, the compensation for SGEI is more frequently recognised by the Commission, although it remains exceptional and subject to very stringent conditions.

According to the case-law of the Court, provided that four main conditions (commonly referred to as the **Altmark criteria**) are met, State funding for the provision of an SGEI may fall outside the scope of Article 107 (1) of the Treaty on the Functioning of the European Union.

The four conditions are:

1. The beneficiary of a State funding mechanism for an SGEI must be formally entrusted with







the provision and discharge of an SGEI, the obligations of which must be clearly defined.

- 2. The parameters for calculating the compensation must be established beforehand in an objective and transparent manner, to avoid conferring an economic advantage which may favour the recipient undertaking over other competitive undertakings.
- 3. The compensation cannot exceed the amount necessary to cover all or part of the costs incurred in the discharge of the SGEI, taking into account the relevant receipts and a reasonable profit for discharging those obligations.
- 4. Where the beneficiary is not chosen pursuant to a public procurement procedure the level of compensation granted must be determined on the basis of an analysis of the costs which a typical well-run undertaking would have incurred in discharging those obligations, taking into account the relevant receipts and a reasonable profit.

### Entrustment with clearly defined obligations of public service

The act of entrustment has to take "the form of one or more official acts having binding legal force under national law. The specific form of the act (or acts) may be determined by each Member State, depending among other things on its political and/or administrative organisation".

Member States have a wide margin of discretion in the definition of services that could be classified as being services of general economic interest, provided sectoral Union rules governing the matter do not exist.

In the electronic communications sector, Community legislation harmonises the principles applicable to the universal service obligation, which concerns the supply of a minimum set of basic services to all end-users at affordable prices. The scope of universal service includes a narrowband connection capable of supporting voice and data communications at a speed sufficient to access the Internet; typically at or equal to 56 kbit/s. Member states may however decide to make additional services publicly available in their territory, in addition to those included in the scope of universal service, according to the Universal Service Directive. Thus, the provision of broadband access might be considered as a SGEI without altering the scope of the concept of universal service.

Despite the wide margin of discretion which Member states dispose of, the definition of such services or tasks can be questioned by the Commission in the event of a manifest error. The determination of the nature and scope of an SGEI mission falls within the competence and discretionary powers of Member States, but such competence is neither unlimited nor can it be exercised arbitrarily. In particular, for an activity to be considered as an SGEI, it should exhibit special characteristics as per Point 21 of the Communication from the Commission — Community Guidelines for the application of State aid rules in relation to rapid deployment of broadband networks.

With regard to the definition of the scope of a mission of a service in general economic interest for the purposes of ensuring widespread deployment of broadband infrastructure, paragraph 25 of the Broadband Guidelines requires Member States to describe the reasons why they consider that the







service in question deserves to be characterised as a service of general economic interest and to be distinguished from other economic activities.

Estonia considers that the availability of a high-speed broadband infrastructure is a key factor for the local communities in attracting businesses, distance working, providing healthcare services and improving education and public services. The authorities expect that the EstWin Project will increase social cohesion and contribute to economic growth.

Indeed, a general access to high speed broadband services answers today a general and basic need and represents a specific general interest to be distinguished from other economic activities.

Because of high fixed costs of investment, unit costs increase strongly as population densities drop. As a result, broadband networks tend to profitably cover only a part of the population.

Typically, these underserved regions are rural areas with a low population density so that commercial providers have no economic incentives to invest in electronic communications networks to provide adequate broadband services. This leads to a "digital divide" between the areas which have access to adequate broadband services and those that have not.

The importance of full high-speed internet coverage of the Member States territories and the need to encourage joint initiatives of stakeholders have been explicitly identified by the European Council in March 2009.

Consequently, it is declared a general economic interest that a Member State employs public funds in order to enable the areas (that are currently and in the near future) not served by high speed internet to get connected soon. The Estonian plan to target public funding to the rollout of highspeed internet in rural areas does fit into the flagship initiative.

In this last decision, EstWin, the Commission makes a general and broad statement regarding the compliance with the existence of a specific general interest condition that distinguishes the project from other economic activities, by saying that "general access to high-speed broadband services answers today a general and basic need and represents a specific general interest to be distinguished from other economic activities". At the same time, however, it mentions some specific objectives which go beyond mere economic development, such as increase of social cohesion and improving education services.

Likewise, in the Pyrénées-Atlantiques case, the Commission acknowledged that broadband services could be considered to carry a general interest that goes beyond that of generic economic activities. Broadband services are becoming a widespread support not only for the development of business initiatives, but also for responding to numerous citizens' needs and for the supply of government services. The possibility to offer, thanks to broadband, e-Health, e-Government, e-Education and teleworking would render this type of initiatives more relevant to the general interest than projects







for pure economic development, which would generally be assessed under the existing State aid rules, for example on regional aid. Naturally, SGEI projects must be related to the provision of a service to the general public and not be exclusively targeted at businesses. At the end of the day, the most relevant issue with regard to the existence of a specific general interest will be to determine whether broadband infrastructure has been actually deployed already or not by private operators and if the benefits reach not only business but also individuals on the same level (universal provision).

In this respect, the Commission will consider that in areas where private investors have already invested in a broadband network infrastructure (or are in the process of expanding their network infrastructure) and are already providing competitive broadband services with an adequate broadband coverage, setting up a parallel competitive and publicly-funded broadband infrastructure should not be considered as an SGEI within the meaning of article 106 of the Treaty. The networks to be taken into consideration for assessing the need for an SGEI should be always of comparable architecture, namely either basic broadband or NGA networks.

Where, however, it can be demonstrated that private investors may not be in a position to provide in the near future (i.e. within 3 years no significant progress in terms of coverage will be made, and/or completion of the planned investment foreseen within a reasonable time frame thereafter) adequate broadband coverage to all citizens or users, leaving thus a significant part of the population unconnected, a public service compensation may be granted to an undertaking entrusted with the operation of an SGEI provided that the conditions discussed below are met.

In principle, public service compensation may be granted to an undertaking entrusted with the construction and operation of a broadband network. According to paragraph 24 of the Broadband Guidelines this may be the case where it can be demonstrated that private investors may not be in a position to provide in the near future (a period of three years) adequate broadband coverage to all citizens or users leaving thus a significant part of the population unconnected. Consequently, a publicly funded network set up in white areas for all potential users, business or private, may be financed by way of public service compensation. However, a number of conditions have to be fulfilled, in particular those set out in paragraphs 25 to 29 of these guidelines.

With a mapping exercise based on a consultation of stakeholders and the national regulatory authority it should be established which areas will not be served by high-speed internet infrastructure on market terms within the next three years. It should also be set out why it is considered important to avoid a digital divide between urban and non-served rural areas.

The analysis of the condition of unlikelihood of broadband being deployed by private operators in the near future was examined in detail by the Commission in a case concerning the deployment of a broadband network in the Hauts-de-Seine department:







Besides proving that the service in question, because of its specific nature, deserves to be characterised as an SGEI and be distinguished from other economic activities, we recall, that the SGEI mission satisfies certain minimum criteria common to every SGEI mission, namely:

- 1. The beneficiary of a State funding mechanism for an SGEI must be formally entrusted with the provision and discharge of an SGEI, the obligations of which must be clearly defined.
- 2. The parameters for calculating the compensation must be established beforehand in an objective and transparent manner to avoid it conferring an economic advantage which may favour the recipient undertaking over and competitive undertakings
- 3. The compensation cannot exceed what is necessary to cover all or part of the costs incurred in the discharge of the SGEI, taking into account the relevant receipts and a reasonable profit for discharging those obligations, and
- 4. Where the beneficiary is not chosen pursuant to a public procurement procedure, the level of compensation granted must be determined on the basis of an analysis of the costs which a typical well-run undertaking would have incurred in discharging those obligations, taking into account the relevant receipts and a reasonable profit.

# The presence of an act of the public authority entrusting the operators in question with an SGEI mission

The act of entrustment with an SGEI mission has to take the form "of one or more official acts having binding legal force under national law. The specific form of the act (or acts) may be determined by each Member State, depending among other things on its political and/or administrative organisation".

Public support is not considered aid if it is possible to establish a clear correspondence between the extra costs of public service obligations and their compensation. This requires a precise identification of the services demanded. In general, the attribution of a public service mandate through an open procedure implies a detailed specification of the required services and fulfils this criterion. Sometimes, however, there is no legal Act in a particular country declaring broadband services as SGEI (for instance Spain) or the particular dispositions putting in place the measure do not refer to it being a public service.

Furthermore, according to paragraph 25 of the Broadband Guidelines member States should ensure that the mission of the service of general economic interest satisfies certain minimum criteria ... specified in paragraph 26 of the Broadband Guidelines: the presence of an act of the public authority entrusting the operators with the mission, and the universal and compulsory nature of that mission. The broadband infrastructure to be deployed should provide universal connectivity to all users in a given area, residential and business users alike. Moreover, the provider of the network to be deployed must not be able to refuse access to the infrastructure on a discretionary and/or discriminatory basis.







In assessing whether the definition of an SGEI for broadband deployment does not give rise to a manifest error of appreciation, Member States should ensure that the broadband infrastructure to be deployed should provide universal connectivity to all users in a given area, residential and business users alike. This is considered by the Commission as one of the elements which determines the special characteristics as compared with ordinary economic activities. Yet, it usually takes into account the condition of universal and compulsory nature of the mission in its decisions in a separate section, which in practice constitutes a crucial element for determining the existence or not of an SGEI for broadband deployment.

In the case of Pyrénées-Atlantiques, the direct objective of the measure was to enable access to broadband services to the general public, although through a wholesale infrastructure. In that case the concessionaire of the service was under the obligation to provide wholesale access to broadband services connecting all residential and business users who wish to be connected. In the notified measure, although residential users may benefit from the measure, the wholesale services provided by the MSE are high-bandwidth services, dark fibre or sub-ducts which are targeted not at the general public and citizens, but are offered to operators of electronic communications services to provide, first of all, high speed services to businesses. This is confirmed by the fact that the only users for which a direct connection via the MANs will be economically viable are large businesses located close to the MANs. In order to connect "mass market" end users (SMEs and residential users) operators still have to bridge the last mile using local loops of Eircom or alternative local access technologies like wireless services.

As the Commission does not concur with the analysis of the Irish authorities on the character of the measure as a Service of General Economic Interest, it does not deem necessary to assess the measure in light of the other criteria laid down in the Altmark jurisprudence.

Unlike in cases in which the Commission decided that public financial support constitutes compensation for a SGEI – cf. decision on Pyrénées-Atlantiques – neither the foundation nor the operator have a clear SGEI mandate to enable broadband access to the general public, citizens and businesses, in rural and remote areas where no other operator is providing ubiquitous and affordable broadband access.

In the case of Pyrénées-Atlantiques, the direct objective of the measure was to enable access to broadband services through a wholesale network to the general public in a region with limited broadband coverage. These conditions do not apply in Appingedam where broadband services are already provided over two networks.

As the Commission finds that the measure does not represent a Service of General Economic Interest, it does not deem necessary to assess the measure in light of the other criteria laid down in the Altmark jurisprudence.







The compulsory nature of the SGEI mission implies that the provider of the network to be deployed will not be able to refuse access to the infrastructure on a discretionary and/or discriminatory basis because for instance, it may not be commercially profitable to provide access to a given area. Given the state of competition that has been achieved since the liberalisation of the electronic communications sector in the EU, and in particular on the retail broadband market, a publicly funded network set up within the context of an SGEI should be available for all interested operators.

It follows also that an SGEI for broadband deployment cannot entail the award of an exclusive or special right to the provider of the SGEI. The funding of a network belonging to one operator that may restrict access to competitors, would risk foreclosing the market from new entrants in the medium term. In the contrary, public intervention should not create monopoly positions but instead ensure open and non- discriminatory access to the financed network. The open access requirement should concern the basic element of the infrastructure – e.g. access to dark fibre in case of an optical fibre infrastructure. Accordingly, the recognition of an SGEI mission for broadband deployment should be based on the provision of a passive, neutral and open access infrastructure, without including retail communication services. This limitation is justified by the fact that the market might not be able to undertake the high fixed-cost investment in the infrastructure, but once an open infrastructure is available, market operators would normally not need additional funding for the supply of the downstream services.

The publicly funded network will be available for all interested operators which will have open, nondiscriminatory access to the passive infrastructure which would provide access seekers with all possible forms of network access and allow effective competition at the retail level, ensuring the provision of competitive and affordable services to end-users.

The entrustment and the aid would only cover the deployment of a network and the provision of the related wholesale access services, without including retail communication services.

Wholesale prices on the subsidized network will be monitored by the National Regulatory Authority with the objective to have retail access prices similar to non-subsidised areas. Price benchmarking is an important safeguard to ensure that the aid granted will serve to replicate market conditions like those prevailing in other competitive broadband markets.

Where the provider of the SGEI mission is also a vertically integrated broadband operator, adequate safeguards should be put in place to avoid any conflict of interest, undue discrimination, cross-subsidization and any other hidden indirect advantages. Such safeguards may include, in particular, an obligation of accounting separation, and may also include the setting up of a structurally and legally separate entity from the vertically integrated operator. Such entity should have sole responsibility for complying with and delivering the SGEI mission assigned to it.

The parameters for calculating the compensation should be established in an objective and transparent manner beforehand.







If the mechanism for compensation leaves some margin of discretion or the possibility to grant expost additional funding, the risk of overcompensation could not be excluded. The criterion is normally satisfied when the service is attributed through an open tendering procedure, since the overall amount of aid, or the parameters for compensation, would be determined before the start of the contract. However, if a call for tender occurs by means of a negotiated procedure this is a sufficient reason for the Commission to conclude that compliance with Altmark's second condition is not reached, as the parameters for calculating the compensation have not been determined in advance.

In complying with its universal coverage mission, an SGEI provider may need to deploy a network infrastructure not only in areas which are unprofitable, but also in profitable areas, i.e. areas in which other operators may have already deployed their own network infrastructure or may plan to do so in the near future. However, given the specificities of the broadband sector, in this case any compensation granted should only cover the costs of rolling out an infrastructure to the non-profitable areas.

#### No overcompensation

Whatever the mechanism for the choice of the operator and the determination of compensation, the latter must 'not exceed what is necessary to cover all or part of the costs incurred in discharging the public service obligations, taking into account the relevant receipts and a reasonable profit for discharging those obligations'.

Indeed, even if the attribution takes place through an open procedure on the basis of the best available offer on the market there could be circumstances in which this would not be enough to exclude overcompensation. This might be the case if the number of potential competitors is limited – notably because of the atypical character or the complexity of the service – or if an operator has privileged access to an infrastructure necessary to provide the service. To avoid this problem, in the case of Pyrénées-Atlantiques, the authorities required the selected operator to set up a legally independent company whose accounts would be regularly audited. A reverse payment clause in case of revenues exceeding a certain threshold was also foreseen.

Where an SGEI for the deployment of a broadband network is not based on the deployment of a publicly-owned infrastructure adequate review and claw back mechanisms should be put in place in order to avoid that the SGEI provider obtains an undue advantage by retaining ownership of the network that was financed with public funds after the end of the SGEI concession.

Finally, to fulfil the Altmark criteria, in principle the service compensation should be granted through an open, transparent, and non-discriminatory tender requiring all candidate operators to define in a transparent manner the profitable and non-profitable areas, estimate the expected revenues and request the corresponding amount of compensation that they consider strictly necessary.







Where the four criteria set out in Altmark are not met, and if the general criteria for the applicability of Article 107 (1) of the Treaty are fulfilled, public service compensation for the deployment of a broadband infrastructure will constitute State aid unless another of the exceptions treated in this chapter is applicable.

#### Market Economy Investor Principle

To be able to assess whether financial transactions and investments by a government constitute state aid conferring an advantage to certain undertakings, the Commission has developed the Market Economy Investor Principle (MEIP).

When Public Authorities intervene in the economy acting as a private operator under market economy conditions, they do not grant any "economic advantage", therefore State aid does not exist. According to this principle, a transaction does not involve State aid if it takes place at the same time and under the same terms and conditions that would be acceptable for a private investor operating under normal market economy conditions. The typical case where the private investor principle is applied is when a public authority makes an investment in an undertaking.

It is necessary in this case to determine whether, in similar circumstances, a private investor of a dimension comparable to that of the bodies managing the public sector could have been prevailed upon to make capital contributions of the same size having regard in particular to the information available and foreseeable developments at the date of those contributions.

Concerning public investments in broadband networks, the MEIP provides a way for a measure to escape being considered State aid which presents very different features when compared to those which constitute public infrastructures and SGEI. Indeed, it can be considered even as a completely opposed category: not only is it not based on a market failure, but it even demands that the project provides enough prospects of profitability to consider that a private operator would be willing to make the same investment and under the same conditions. Broadband projects in "black areas" will therefore be the standard measure covered by this principle, whilst those same investments can be considered to be "per se" excluded from falling into the definition of public infrastructures or SGEI. For instance, in the Appingedam case, the fact that the Dutch authorities based its defence of the measure on the provision of a SGEI, automatically discarded any possibility to resort to the MEIP. In order to assess the compliance with the MEIP, the Commission based its decision on the project's rate of return in spite of the lack of reference to a well-defined market benchmark, and on other elements such as the pricing policy. In view of these elements, it was decided that "it was difficult to conclude that the project (was) carried out in accordance with the MEIP".

The analysis whether or not the measure meets the MEIP must be carried out in the moment of the initial investment (verification ex ante, not ex post). Pursuant to that principle, a transaction does not involve State aid if it takes place at the same time and under the same terms and conditions that would be acceptable to a private investor operating under normal market conditions. In case of







capital contribution from public funds, according to the statement made by the Commission in the Citynet Amsterdam Project, such a measure will be regarded as satisfying the MEIP test.

The market economy investor test can be split in five different elements:

- 1. First, it has to be identified whether the investors are market investors and whether the investments by the private investors have real economic significance. Such significance should be assessed in absolute terms (a significant portion of the total investment) and in relative terms (in relation to the financial strength of the private investor concerned).
- 2. Second, it has to be assessed whether the investment by all parties concerned take place at the same time ("concomitance test").
- **3.** Third, it has to be identified whether the terms and conditions of the investment are identical for all shareholders.
- 4. Fourth, in cases where the State, other investors or the beneficiary have other relationships outside this investment (for example through a side-letter, providing for a guarantee by the State), there may exist grounds to doubt whether such equivalence in the mere investment terms suffices
- 5. At a subsidiary level, the Commission will also examine the owner of the passive infrastructure's business plan in order to determine if there is a feasible business case for the network intended to be built.

#### 3.8.4. Revenue based PPP

The revenue based PPPs are those where a financial participation from external, public funds is necessary for building the network. The concept is that the operation is not commercially viable because the initial cost is too high to be repaid from the operation income during the lifetime. Thus the initial private investment is lowered by adding public funds.

There are at least two sub-models:

- 1. In the first, the public funding is given directly to the private partner, who becomes the owner of the network that is later (at the end of the concession period or even never) transferred to public ownership.
- 2. In the second, the beneficiary of the public funds is a public partner (municipality or similar), which assigns the build-out of the network via a public procurement process. In some cases, the procurement project is done together with the private partner (they jointly assign the works to a third party), or more often, the private partner (co-investor) is chosen in the same procurement process (the private partner builds the public part of the network and the private part of the network).







3.8.5. Availability based PPP

The availability based PPPs are those where financial participation from external, public funds is necessary to partly cover the full operative costs during the operation. The concept is that as full operative cost (including the amortisation/depreciation of the network) cannot be covered by the operative income, some public funding is added to close the financial frame.

The good point of this approach is that there is no need for big upfront public investment, the weak point is that operating risk is transferred to the public partner (the difference between the total cost and income has to be covered).

# 3.8.6. Affordability (Business model) evaluation

#### Justification for the public contribution

#### Does this project involve State Aids according to EU and national regulation?

Yes

Νo

#### Important Note:

The EC Treaty pronounces the general prohibition of State aid. The founders, however, saw of course that in some circumstances government interventions are necessary for a well-functioning and equitable economy. Therefore, the Treaty leaves room for a number of policy objectives for which State aid can be considered compatible. By complementing the fundamental rules through a <u>series of legislative acts</u> that provide for a number of exemptions, the European Commission has established a worldwide unique system of rules under which State aid is monitored and assessed in the European Union. This legal framework is regularly <u>reviewed</u> to improve its efficiency and to respond to the call of the European Councils for less but better targeted State aid in order to boost the European economy.

In most cases a grant from the Structural Funds may constitute State Aid in the sense of Article 107 of the Treaty on the functioning of the EU (TFEU) which means: *Article 107* 

1. Save as otherwise provided in the Treaties, any aid granted by a Member State or through State resources in any form whatsoever which distorts or threatens to distort competition by favouring certain undertakings or the production of certain goods shall, in so far as it affects







trade between Member States, be incompatible with the internal market.

- 2. The following shall be compatible with the internal market:
  - (a) aid having a social character, granted to individual consumers, provided that such aid is granted without discrimination related to the origin of the products concerned;
  - (b) aid to make good the damage caused by natural disasters or exceptional occurrences;
  - (c) aid granted to the economy of certain areas of the Federal Republic of Germany affected by the division of Germany, in so far as such aid is required in order to compensate for the economic disadvantages caused by that division. Five years after the entry into force of the Treaty of Lisbon, the Council, acting on a proposal from the Commission, may adopt a decision repealing this point.
- *3. The following may be considered to be compatible with the internal market:* 
  - (a) aid to promote the economic development of areas where the standard of living is abnormally low or where there is serious underemployment, and of the regions referred to in Article 349, in view of their structural, economic and social situation;
  - (b) aid to promote the execution of an important project of common European interest or to remedy a serious disturbance in the economy of a Member State;
  - (c) aid to facilitate the development of certain economic activities or of certain economic areas, where such aid does not adversely affect trading conditions to an extent contrary to the common interest;
  - (d) aid to promote culture and heritage conservation where such aid does not affect trading conditions and competition in the Union to an extent that is contrary to the common interest;
  - (e) other categories of aid specified by decision of the Council on a proposal from the Commission.

Detailed guidelines on state aid are provided in the "Community Guidelines for the application of State aid rules in relation to rapid deployment of broadband networks" (Official Journal C 235, 30.9.2009, p.7) <u>http://ec.europa.eu/competition/state\_aid/legislation/specific\_rules.html</u>

For additional information, please refer also to the "Minutes of the meeting of the Working Group for the construction of broadband networks in Poland" published on the JASPERS website for an overview of state aid rules in broadband and best practice example of state aid notification in Spain: <u>http://www.jaspers-europa-info.org/index.php/workpap/knowledgeeconomywp.html</u>







If yes, please give in the table below the amount of aid, and, for approved aid the state aid number and the reference of the approval letter, for block-exempted aid the respective registry number, and for pending notified aid the state aid number.

Sources of aid (local, regional, national and Community):	State Aid number/ registry number for block-exempted aid	Reference of approval letter
Approved aid schemes, approved ad hoc aid, or aid falling under a block exemption regulation:		
Aid foreseen under pending notifications (ad hoc aid or schemes) :		
Aid for which a notification is outstanding (ad hoc aid or schemes)		
Total aid granted:		
Total cost of the investment project		

#### Impact of Community assistance on project implementation

For each affirmative answer, give details in the text box. :

#### Will Community assistance:

a. accelerate implementation of the project?



b. be essential to implementation of the project?

Yes



No

Extend the text box as necessary.

#### Sample content

"The Community Assistance will accelerate the implementation of this project that brings a key contribution to the Europe 2020 objectives in the field of Digital Agenda. The amount of the funds needed from the Community is considerable (....... Euro representing .......% of the eligible cost), funds that cannot be easily attracted from other sources. Without the EU funds, due to market failure and confirmed in public consultation with infrastructure operators, it is unlikely that







the investment in areas without broadband infrastructure would take place in the foreseeable future, and digital divide would persist.

The EU financial assistance is essential for (......) to enable the country /region to comply with the Digital Agenda objectives (specify how the project contributes to the objectives). The EU grant is also essential because of the contribution of this project to the regional development having in view the opportunity for further investments (by increasing the attractiveness of the region for investment)."

#### **EXPECTED CONTENTS AND SPECIFIC NOTES:**

The rationale for the Community assistance is to accelerate the necessary investments in the key infrastructure of national importance. The answer to the above question should therefore be "Yes". This text should be used to explain what would be the consequences of the non-approval of the Assistance (e.g. non-compliance, delayed or partial implementation, financing through more expensive loans, postponement of the project to indefinite future, etc.).

#### Financing plan

The decision amount and other financial information in this section must be coherent with the basis (total or public cost) for the co-financing rate of the priority axis. Where private expenditure is not eligible for financing under the priority axis it shall be excluded from the eligible costs; where private expenditure is eligible it may be included.

#### Cost breakdown

Note: Do not change the structure of this table! Cost items not foreseen in this table should be included in any of the other items. Include footnotes to explain where pertinent.

Euro TOTAL PROJECT COSTS INELIGIBLE ELIGIBLE COSTS (C)=(A)-(B) (1) (A) COSTS Planning/design fees 1 2 Land purchase 3 Building and construction 4 Plant and machinery 5 Contingencies(2) Price adjustment (if applicable)(3) 6

In case of doubts, request instructions from the MA.



Taskainal assistance

-





/	lechnical assistance		
8	Publicity		
9	Supervision during construction implementation		
10	Sub-TOTAL		
11	(VAT(4))		
12	TOTAL	(5)	

#### **EXPECTED CONTENTS AND SPECIFIC NOTES:**

- Ineligible costs comprise (i) expenditure outside the eligibility period, (ii) expenditure ineligible under national rules (Article 56(4) of Regulation (EC) No 1083/2006), (iii) other expenditure not presented for co-financing. NB: The starting date for eligibility of expenditure is the date of receipt of the draft operational programme by the Commission or 1 January 2007, whichever is the earlier. The periods will be amended for the new financial perspective.
- Contingencies should not exceed 10% of total investment cost net of contingencies. These
  contingencies may be included in the total eligible costs used to calculate the planned
  contribution of the funds. Amount of eligible contingencies depends also on national
  regulation.
- A price adjustment may be included where relevant to cover expected inflation where the eligible cost values are in constant prices. At risk mitigation measure, the funds can be tendered as per "turnkey" conditions.
- Where VAT is considered eligible, give reasons.
- Total cost must include all costs incurred for the project, from planning to supervision and must include VAT even if VAT is considered non-eligible.

#### Additional notes:

In Table Column A, make sure that the value obtained by doing: (item 10: subtotal) – (item 5: contingencies) – (item 6: price adjustments) is equal to E 1.2 (item 3: Total investment cost, excl. contingencies, undiscounted)

#### Total planned resources and planned contribution from the Funds

The funding gap rate will be calculated in the accompanying excel worksheet (the following table can be copied directly, after inserting numbers for calculations in excel). This should be applied to the eligible cost to calculate the "amount to which the co-financing rate for the priority axis applies" (Article 41(2) of Council Regulation (EC) No 1083/2006). This is then multiplied by the co-financing rate of the priority axis to determine the Community contribution.







		Value
1	Eligible cost (in euro, not discounted)	
2.	Funding gap rate (%), if applicable =	
3.	Decision amount, i.e. the "amount to which the co-financing rate for the priority axis applies" (Article $41(2)$ ) = $(1)^{*}(2)$ .	
4.	Co-financing rate of the priority axis (%)	
5.	Community contribution (in euro) = (3)*(4)	

#### Sources of co-financing

In the light of the results of the financing gap calculation (where relevant) the total investment costs of the project shall be met from the following sources:

Source of total investment costs (€) Of which

					(for
					Infor
Total investment cost	Community	National public (or	National private	Other sources	EIB/EIF
	assistance	equivalent)		(specify)	loans:
(a)= (b)+(c)+(d)+(e)	(b)	(c)	(d)	(e)	(f)

#### **EXPECTED CONTENTS AND SPECIFIC NOTES:**

Enter all contributions by national and local authorities in column (c). Also co-financing loans taken up by the beneficiary (with the exception of EIB/EIF loans) should be included in (c).

The details of the decision(s) on national public financing, loans, etc., should be provided. Loan financing, where it is used, is attributed to the body liable to repay the loan, national public or national private. Only in the case of EIB/EIF loans is it requested to identify the sum of loan financing for information purposes.







**Expenditure already certified** 

#### Have expenditure for this major project been already certified?

Yes No

If yes, state the amount: ..... EUR.

#### Annual financing plan of Community contribution

The Community contribution shall be presented below in terms of the share of annual programme commitment.

(in Euro)	2007	2008	2009	2010	2011	2012	2013
[CF/ ERDF -	-						
specify]							

\*The table is just a sample. The accompanying excel file contains the yearly split of the operation that will be copied here.

#### Compatibility with Community/National (non-EU members) policies and law

With regard to Article 9 (5) of Regulation (EC) No 1083/2006 provide the following information: Has an application been made for assistance from any other Community source (TEN-T Budget, LIFE+, R&D Framework Programme, other source of Community finance) for this project?

Yes			No		
-----	--	--	----	--	--








If yes, please give details (financial instrument concerned, reference numbers, dates, amounts requested, amounts granted, etc.). Fill the text box. Extend the text box as necessary.

#### Sample content:

- Structural and cohesion funding instruments under operational programmes (e.g. public local authorities, NGOs, academia, private sector, etc.).
- Funding budget proposed by the European Commission under the "Connecting Europe Facility" programme for which ... billion euros will be allocated in the period 2014-2020 and will support investment in fast networks of broadband and pan-European digital services.
- Investments in broadband networks are also an essential part of the European Economic Recovery Plan, in which the Commission has allocated ... billion euros through the European Agricultural Fund for Rural Development (EAFRD) to extend broadband services in rural areas.

Is this project complementary with any project already financed or to be financed by the ERDF, ESF, Cohesion Fund, TEN-T Budget, other source of Community finance?



If yes, give details (provide precise details, reference N., dates, amounts requested, amounts granted, etc.). Fill in the text box. Extend the text box as necessary.

Has an application been made for loan or equity support from EIB / EIF for this project?









If yes, please give details (financial instrument concerned, reference N., dates, amounts requested, amounts granted, etc.). Fill in the text box. Extend the text box as necessary.

Has an application been made for assistance from any other Community source (including ERDF, ESF, Cohesion Fund, EIB, EIF, other sources of Community finance) for an earlier phase of this project (including feasibility and preparatory phases)?



If yes, please give details (financial instrument concerned, reference N., dates, amounts requested, amounts granted, etc.). Fill in the text box. Extend the text box as necessary.

#### **EXPECTED CONTENTS AND SPECIFIC NOTES:**

Example:

"An application for ISPA/PHARE assistance has been made for the preparation of this CF/ERDF application and supporting documents (feasibility studies, environmental studies, tender documents, etc.). This is part of the TA no. (......)."

Is the project subject to a legal procedure for non-compliance with Community legislation?

Y e s	No	







#### If yes, please give details. Fill in the text box. Extend the text box as necessary.

#### **Publicity measures**

Give details on the proposed measures to publicise Community assistance (for example, type of measure, brief description, estimated costs, duration, etc.). Fill in the text box. Extend the text box as necessary.

Public measures will be implemented in order to raise public awareness and acceptance among the population. The measures will aim at:

- Increasing the beneficiaries' awareness of Community assistance
- Increasing the beneficiaries awareness' of the value of the improved services
- Increasing the beneficiaries awareness' willingness to pay adequate fees for the improved services
- Informing the public about the project measures, cost and benefits in order to ensure project acceptance through transparency.

Total budget estimated for the implementation of publicity measures is 15.000 EUR in current prices.

The main part of the publicity measures shall be implemented during the 1<sup>st</sup> and 3<sup>rd</sup> year:

**Billboards** – depending on the rural area, placed on the most visible positions, according to the National regulation, a Billboard will mark the start of the project implementation. It will also provide information about the project, partners, investor (donator) and some of the main objectives and benefits the public shall gain through the project.

**Posters** – will be displayed on the premises of the bodies implementing or benefiting from the Project. All information shall mention that project is part-financed by the EU.

**Publications**-shall show clear indication that EU is participating in the project funding as well as Community contribution with national and regional emblem in use.







**Electronic promo material**-presentations, CD-ROMs, web-portal with audio visual materials adequate for efficant distribution of projects inforamtions

**Events**-press conferences will be held quarterly to inform the public about the project implementation and to increase awareness about broadband and benefits that can be gained.

**Campaign** should be proactive, with promo activites in order to inform the publicity about benefits they can gain through project, with presentations and demonstration of services, info-days about the project, measures directed at the general public TV media, radio, print media etc. Info day should be organized in order to inform the public of many benefits and higher values that

broadband is providing.
EXPECTED CONTENTS AND SPECIFIC NOTES:

Example (to be modified as required according to national regulation):

- "All publicity activities within the Project will be implemented in compliance with the provisions of EU Regulation No. 1159/2000. The measures will include:
- Erection of billboards according to established standard (under § 6.1 of the above mentioned Regulation);
- After finalization of works, the billboards will be removed not later than six months after completion of the work and replaced by permanent commemorative plaques for infrastructures accessible to the general public;
- Posters will be displayed on the premises of bodies implementing or benefiting from the Project (County councils, local councils, regional and local environmental agencies, employment agencies, vocational training centres, chambers of commerce and industry, development agencies, etc.;
- All notifications of aid to beneficiaries sent by the competent authorities shall mention the fact of part-financing by the European Union and may state the amount or percentage of the assistance funded by the Community instrument concerned;
- All publications (such as booklets, leaflets and newsletters) concerning the Project will contain a clear indication on the title page of the European Union's participation and, where appropriate, that of the Fund concerned as well as the Community emblem if the national or regional emblem is also used;
- Information will be also available by electronic means (e.g. websites) and by audio-visual material (presentations, CD-ROMs, etc.) with due regard to new technologies which permit the rapid and efficient distribution of information and facilitate a dialogue with the general public;
- In all events such as conferences, seminars, fairs and exhibitions in connection with the Project Implementation it will be clearly stated that make the Community contribution to these assistance packages explicit by displaying the European flag in meeting rooms and







using the Community emblem on documents.

The details of the campaigns have still to be designed. The measures directed to the general public will include, but not be limited to campaigns in print, radio and TV media.

During the project implementation, the progress reports of the project will include copies of the communication material produced and evidence of the information events carried out in the period of time reported.

Publicity measures will be implemented in order to raise public awareness and acceptance among the population. The measures aim at:

- Increasing the beneficiaries' awareness of the Community assistance
- Increasing the beneficiaries' awareness of the value of the improved services
- Increasing the beneficiaries' willingness to pay adequate fees for the improved services
- Inform the public about the project measures, cost and benefits in order to ensure project acceptance through transparency.

The total budget estimated for the implementation of publicity measures is (......) Euro (in current prices).

The main part of the publicity measures shall be implemented during the years (......) and (......)."







# 4. PPP4BROADBAND MODEL RISK ALLOCATION

As a general rule, in a PPP project risk is distributed between the partners according to the participation in the investment. But as the public partner has no or little possibility to influence the private partner's decisions, this could pose some serious risks to the public side. Depending also on national regulations, maximum care must be taken in excluding the possibility of operating debts to be claimed from the public partner. Other risks, that have to be dealt with, are:

- Risk of losing property rights limitations on how the private partner can exercise property on the network must be set;
- Risk of covering financial operating costs has to be defined in the PPP contract;
- The private partner can go bankrupt. Special care must be given to (depends on national regulation) the procedures on how the concession for running the network will be re-assigned and what happens with the rights of the initial private partner (the rights of the private partner are considered immaterial assets).

Risks associated with private/public partner management ability to run the project, i.e. setting ambitious plans with low probability of being realistically achieved.

### Risk allocation matrix

The risk matrix (presented here again for clarity) is the basis for the following templates. Part of the Risk assessment is included also in the CBA analysis.

Risk category	Description	Consequence	Mitigation	Preferred allocation			
Affordability pre-assessme	ent						
Risk allocation and manag	ement pre-assessm	nent					
Bankability							
Business model pre-assess	sment						
Value for money pre-assessment							

In addition to the overall broad risk categories identified previously which main aim is to protect the scope and objectives of the project, standard project methodologies recommend categorization of

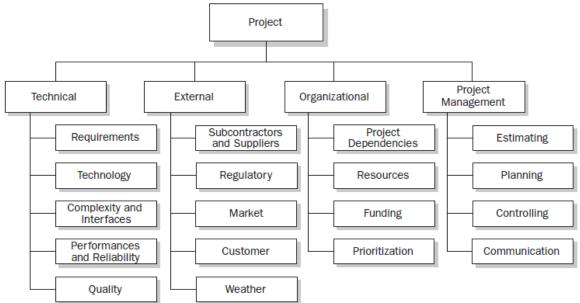






the risks according to key project success criteria: time, cost and quality. The categorization is provided in the proceeding Figure.





The Risk Breakdown Structure (RBS) lists the categories and sub-categories within which risks may arise for a typical project. Different RBSs will be appropriate for different types of projects and different types of organizations. One benefit of this approach is to remind participants in a risk identification exercise of the many sources from which project risk may arise.

Source (PMI 2008:280)

# For each risk category, define risk allocation methodology. Fill in the text box. Extend the text box as necessary.

#### Sample content

**Affordability pre-assessment:** affordability relates to the capacity to pay for building, operating and maintaining. It requires a careful analysis of operating and maintenance costs, financial model with alternatives costs etc...The assessment of the costs translates into an estimate of their required revenues to meet those costs.

- Users can directly pay for the service (analysis of the users, their willingness to pay, sometimes a public partner can subsidize the services to make them more affordable)
- Authority makes the payments (Authority will enter the payment obligations over the life of PPP contract)

Affordability relates to the financial balance and public expenditure as well. A PPP project considered to be affordable if the public expenditure associated with it can be accommodated







within the public sector's budget ceiling over time.

**Risk allocation and management pre-assessment:** PPP project risk can broadly be divided into commercial risk, legal and political risk.

**Commercial risk** can be divided into supply and demand risks. Supply risk concerns mainly the ability of the partners to deliver. Demand risks relates to insufficient user volume compared to base case assumption.

**Legal and political risk** relates to legal framework, dispute resolution, regulatory framework, government policy, taxation, expropriation and nationalisation.

In general the **private** sector is better placed to **assume commercial risks** while the **public sector** is better placed to **assume legal and political risks**.

**Bankability:** a project is bankable if lenders are willing to finance it. The majority of third-party funding for PPP projects consists of long-term debt finance which typically varies from 70% to 90% of total funding requirements. Debt is a cheaper source of funding than equity as it carries relatively less risk. Bankability will be increased by giving public assurance to the financing body. Payment insurance instruments should be given as a warranty for successful contract implementation.

# **EXPECTED CONTENTS AND SPECIFIC NOTES:**

Example: "Bankability will be increased by giving public assurance to the financing body. The risk for the public partner is limited by .... (some payment insurance means, given by the private partner)."







# 5. PPP4BROADBAND MODEL CBA

The purpose of requiring CBA for major projects is twofold. First, it demonstrates the attractiveness of the project from an economic point of view and its contribution to the goals of EU regional policy. Second, it provides evidence why the contribution of the Funds is needed for the project to be financially viable. Both determine whether the project will be approved and CBA is an essential tool for estimating the economic benefits of projects. In principle, all impacts should be assessed: financial, economic, social, environmental, etc. In practice, the ones which are quantified are assessed. The objective of the CBA is to identify and monetize (i.e. attach a monetary value to) all possible impacts in order to determine the project costs and benefits; then, the results are aggregated (net benefits) and conclusions are drawn on whether the project is desirable and worth implementing. Costs and benefits should be evaluated on an incremental basis, by considering the difference between the project scenario and an alternative scenario without the project.

The impact must be assessed against predetermined objectives. By evaluating a project against microeconomic indicators, CBA can assess its consistency with and relevance to specific macroeconomic objectives. In the regional policy context, CBA is applied to assess the relevance of a given investment project to EU regional policy objectives.

The level of analysis used in CBA must be defined with reference to the society in which the project has a relevant impact. Costs and benefits may be borne and accrue at different geographical levels, so a decision has to be taken which costs and benefits should be considered. This typically depends on the size and scope of the project. Municipal, regional, national and even EU level impacts can be considered.

When estimating the potential impacts of a project, analysts always face uncertainty. This must be properly taken into account and dealt with in CBA. A risk assessment exercise is an essential part of a comprehensive analysis, as it enables the project promoter to better understand the way the estimated impacts are likely to change should some key project variables turn out to be different from those expected. A thorough risk analysis constitutes the basis for a sound risk-management strategy, which in turn feeds back into the project design.

#### **COST-BENEFIT ANALYSIS**

This section should be based on the Guidelines on the methodology for carrying out the cost-benefit analysis of major projects. In addition to the summary elements to be provided, the full cost-benefit analysis document should be provided in support of this application (the accompanying excel file).

# **EXPECTED CONTENTS AND SPECIFIC NOTES:**

Before filling in this section, make sure that the CBA has been carried out in line with the guidance documents issued by the EU (hereafter referred to as the "CBA Guidelines"):







- WORKING DOCUMENT 4 (WD4), Guidance on the methodology for carrying out Cost-Benefit Analysis (DG Regio, August 2006),
- Guide to COST-BENEFIT ANALYSIS of investment projects Structural Funds, Cohesion Fund and Instrument for Pre-Accession (DG Regio, June 2008) and

Guidelines of the national authorities:

• National CBA Guidelines to be requested from the MA, where relevant.

The CBA is articulated around three steps, with their own rationale, which need to be followed:

- **Financial analysis**, aimed at determining (i) whether the project needs EU co-financing (through the determination of its financial profitability without EU contributions); (ii) the level of required external grants incl. EU Grants (through Funding Gap Analysis or through calculation of proportional level of state aid); (iii) whether the project fulfils demand and minimum affordability requirements of the population served, and long-term financial sustainability requirements (in relation to the future operator of the new infrastructure)
- Economic analysis, aimed at determining whether the project is worth co-financing;
- **Risk assessment**, addressing sensitivity and (probability) risk analysis, with a view of studying the probability that a project will achieve a satisfactory performance.

Pay attention to the following:

- Make sure that national standards and decisions by the national authorities on the following issues are taken into consideration:
- Eligibility of certain cost types
- Recoverability of VAT by the project beneficiary, VAT eligibility and financing
- Maximum limits for contingencies
- Economic lifetime of technical components
- Method for the calculation of price adjustments for inflation
- Maximum contributions from the EU and national sources (funding gap methodology or state aid proportionality)
- Projections of macroeconomic indicators (GDP growth, exchange rates, inflation rates, etc.)
- Methodology for tariff calculation is checked beforehand with the relevant authorities (MA, National Telecom regulator etc.) and correctly considered/presented in the CBA.
- Always indicate when presenting monetary values (i.e. investment cost, O&M cost, tariffs) in which currency they are presented, if they are expressed in current/constant prices and if they include/exclude VAT;
- Separators for thousands and millions as well as commas should be applied in a consistent manner throughout the documents.
- Standard AF tables require monetary values to be rounded to the last Euro;
- Figures presented in tables depicting long term forecasts should present figures rounded to







hundreds or thousands;

- In the case of the financial indicators (funding gap, FRRs), figures should be presented with only one decimal;
- Make sure that ALL figures are consistent across the sections
- Check the results of the financial and economic CBA IRRs, NPVs (to make sure that the results make sense)
- Make sure the correct discount rates are used (the CBA Guidelines recommend 5% for financial CBA and 5.5% for economic CBA, which are REAL discount rates, but are usually defined also at national level). If the CBA is performed in current (nominal) prices, the discount rates should be adjusted. Consult in this regard with the MA.
- There is a difference between "eligible expenditure" (EE), and the "eligible cost" (EC). In the calculation of the Funding Gap rate (R), the Maximum EE (which does not include contingencies) is equal to the discounted investment cost minus the discounted net revenues (Max EE = DIC DNR and R = Max EE / DIC). On the other hand, the EC (which includes contingencies) is used to calculate the decision amount (DA) based on the Funding Gap Rate (DA = EC \* R) Avoid confusions.

# 5.1. Financial analysis

The key elements of the financial analysis of the CBA should be summarised below.

# Short description of methodology and specific assumptions made. Fill in the text box. Extend the text box as necessary.

#### Sample content

The main purpose of the financial analysis is to compute the project's financial performance indicators. This is usually done from the point of view of the owner of the infrastructure. However, when the owner and the operator are not the same entity, a consolidated financial analysis should be considered. The methodology to be used is discounted cash flow (DCF) analysis.

The financial analysis carried out as part of a major project's CBA should particularly aim at:

- Evaluating the financial profitability of the investment and own (national) capital
- Determining the appropriate (maximum) contribution from the Funds
- Checking the financial sustainability of the project

The financial profitability of the investment can be assessed by estimating the financial net present value and the financial rate of return of the investment (FNPV/C and FRR/C). These indicators show the capacity of the net revenues to remunerate the investment costs, regardless of the way these are financed.







The determination of the EU grant is done in accordance with the provisions of Art. 55. Project revenues must be properly taken into account so that the Funds contribution is modulated according to the project's gross self-financing margin and no over-financing occurs.

The financial sustainability of the project should be assessed by checking that the cumulated (undiscounted) net cash flows are positive over the entire reference period considered. The net cash flows to be considered for this purpose should take into account investment costs, all (national and EU) financial resources and net revenues.

### **EXPECTED CONTENTS AND SPECIFIC NOTES:**

- Present general approach of the financial analysis refer to EU and national CBA Guidelines.
- If applicable, refer to funding gap calculation method in line with EU guidelines and Working Document 4 for the Programming Period 2007-2013 and refer to financing rules set in relevant OP.
- Broadband projects are in the great majority of cases revenue-generating projects. Note that if the project is subject to State Aid the EU grant is not determined on the basis of the funding-gap. Maximum allowed grant rate may be adopted in such a case, however the proportionality of assistance/grant funding needs to be proven.
- Mention the **incremental approach required for the CBA**, that means the project is evaluated on the basis of the differences of the "with a project" and "without a project" scenario. Describe briefly the "without a project" scenario.
- In general, costs and revenues generated by the project are those accruing to the investor. However, when the owner and the operator are not the same (e.g. in a DBOT model), a consolidated financial analysis needs, in general, to be carried out. If the project foresees private partners, in order to compare the level of adequate returns on investment with the market practice, it is recommended to complete the analysis with sector financial benchmarks (e.g. Weighted Average Cost of Capital of the telecommunication operators). That is to prove that no excessive profits are gained by either of the stakeholders.

#### List and briefly describe the main assumptions made in the CBA:

- Basic assumptions should be consistent across the sector in the country
- Indicate the time horizon/reference period used in the analysis, which should be consistent with the economic life of the main facilities financed within the project
- Financial discount rate as recommended in the CBA Guidelines (5% in constant prices),
- Macro-economic data forecasts inflation, exchange rates, GDP growth, household income growth, population growth
- Useful economic lifetime and depreciation rates assume for individual project assets
- Forecasts of O&M costs and revenues
- Tariffs for users and if VAT is applied

Mention the sources for all data used in the financial analysis (National Statistics Institute,







National/regional Broadband plans, project beneficiary, CBA Guidelines, etc.)

Main elements and parameters used in the CBA for financial analysis. The table is only as an example, the effective table is contained in the accompanying excel file, and will be copied in the document when numbers have been inserted.

			h /- L	Malua Discounte d'Alat D
	Main elements and parameters		Value	Value Discounted (Net Present
			Not discounted	Value)
1	Reference period (years)			
2	Financial discount rate			
	(%)5			
	(,,,,,,,,,,,,,,,,,,,,,,,,,,,,,,,,,,,,,,			
3	Total investment cost excluding conting	gencies (in euro,		
	not discounted)6			
4	Total investment cost (in euro, discounte	d)		
4	Total investment cost (in euro, discounte	u)		
5	Residual value (in euro, not discounted)			
6	Residual value (in euro, discounted)			
7	Revenues (in euro, discounted)			
8	Operating costs (in euro, discounted)			
Fundir	ng gap calculation7			
9	Net revenue = revenues – operating	costs + residual		
	value (in euro, discounted) = $(7) - (8) + (1)$	6)		
10	Investment cost – net revenue (in eur	o, discounted) =		
	(4) – (9) (Article 55 (2))			
11	Funding gap rate (%) = (10) / (4)			
11	Funding gap rate (%) – (±0) / (4)			
	1		1	

# **EXPECTED CONTENTS AND SPECIFIC NOTES:**

Where the VAT is recoverable, the costs and revenues should be based on figures excluding VAT.

- 5 Specify if the rate is real or nominal. If the financial analysis is conducted in constant prices, a financial discount rate expressed in real terms shall be used. If the analysis is conducted in current prices, a discount rate in nominal terms shall be used.
- 6 Investment cost should here exclude contingencies in accordance with working document







number 4.

- 7 This does not apply:
  - to projects subject to the rules on State aids in the meaning of Article 87 of the EC Treaty (see point G.1), pursuant to Article 55(6) of Regulation (EC) No 1083/2006 and
  - if operating costs are higher than revenues the project is not considered as revenue generating in the sense of Article 55 of Regulation (EC) No 1083/2006, in which case, ignore items 9 and 10 and set funding gap to 100%.

Additional notes:

- The values in this table are usually expressed in constant prices (enter in this case a real discount rate of 5% in line 2)
- Total Investment Costs in line 3 includes both eligible + ineligible project costs, but without VAT, and excluding CONTINGENCIES. This value is undiscounted.
- Line 4 presents the discounted value of total investment cost presented in line 3 (also excl. contingencies)

# Main results of the financial analysis

The table is only as an example, the effective table is contained in the accompanying excel file, and will be copied in the document when numbers have been inserted.

		Without Com (FRR/C)		With Community B8	assistance (FRR/K)
1. Financial rate of return	(%)		FRR/C		FRR/K
2. Net present value	(euro)		FNPV/C		FNPV/K

Additional notes:

- FNPV/C & FRR/C is a measure of investment return regardless the way it is financed (i.e. regardless the project financial structure)
- FNPV/K & FRR/K is a measure of the project return considering its financial structure, i.e. profitability to the national capital employed / from "investor(s)" perspective

# Revenues generated over its lifetime

If the project is expected to generate revenues through tariffs or charges borne by users, please give details of charges (types and level of charges, principle or Community legislation on the basis of







which the charges have been established).

# Do the charges cover the operational costs and depreciation of the project? Fill the text box. Extend the text box as necessary.

#### Sample content:

The operating costs comprise all the data on the disbursements foreseen for the purchase of goods and services, which are not of an investment nature since they are consumed within each accounting period.

The data can be organized in a table that includes:

- The direct production costs (consumption of materials and services, personnel, maintenance, general production costs);
- Administrative and general expenditures;
- Sales and distribution expenditures.

These components together comprise the bulk of the operating costs. In the calculation of operating costs, all items that do not give rise to an effective monetary expenditure must be excluded, even if they are items normally included in company accounting (Balance Sheet and Net Income Statement). In particular, the following items are to be excluded, as they are not coherent with the discounted cash flow method:

- Depreciation, as it is not effective cash payment;
- Any reserves for future replacement costs; in this case as well, they usually do not correspond to a real consumption of goods or services;

Any contingency reserves, because the uncertainty of future flows should be taken into consideration in the risk analysis and not through figurative costs.

The following items are usually not included in the calculation of future revenues:

- transfers or subsidies;
- VAT or other indirect taxes charged by the firm to the consumer, because these are normally paid back to the fiscal administration.

**Financial sustainability** -determined the investment costs, the operating revenues and the sources of finance, it is now possible and helpful to determine the project's financial sustainability. A project is financially sustainable when it does not incur the risk of running out of cash in the future. The crucial issue here is the timing of cash proceeds and payments.

Sustainability occurs if the net flow of cumulated generated cash flow is positive for all the years considered.

#### **EXPECTED CONTENTS AND SPECIFIC NOTES:**

 According to the CBA Guidelines (WD 4) "tariffs should at least cover operating and maintenance costs as well as a significant part of the assets' depreciation". Clearly indicate what the cost-recovery level is assumed during and after the end of the period of analysis. Refer to analysis carried out in the CBA report. If project is having a significant funding gap it is very unlikely that depreciation could be covered. The answer to the question about







coverage of operational cost and depreciation should in principle be "No", with explanation if the project is able to cover operational cost (i.e. financial sustainability of the project) or not.

- In any case, the financial sustainability of the project should be demonstrated.
- Refer to the cash-flow projections that should show that cumulated net cash- flows are not negative over the entire reference period. Calculation of financial stability should include taxes (e.g. VAT). Project beneficiary is obliged to prove that enough financial resources are secured, which can consistently match disbursements year by year needed to keep the project operating and maintained.
- Indicate the benchmarked prices (in case no national benchmark exist, provide international comparison).
- Provide information if the national regulator has been consulted on the tariff setting methodology. Present the future tariffs methodology adopted by the project beneficiary during project implementation and thereafter.
- Note: In most cases, to comply with state aid guidelines, broadband projects are designed as wholesale projects. Therefore, revenues should be calculated based on the services provided by the wholesale operator. Additionally, it is recommended to analyse if the end user tariffs would allow for the profit margin for last mile operators normally expected on the market.

# Do the charges differ between the various users of the infrastructure? Fill the text box. Extend the text box as necessary.

## Sample content:

As the network operator cannot offer services to the end user (must be only wholesaler, so other service providers can offer services to the end user over the infrastructure), the network operator cannot influence the price that will be paid by the end user. When seen from the infrastructure side, the services cannot be divided/discriminated by residential/business user, but can be diferentiated by different SLA (e.g. the basic price for 40/20Mbps is same for all, but an addition of 30% to that price can grant a customer a problem resolution in 1 business day (generally it's 3 business days)) That difference should be based on quality of service provided to the end users.

Regulation of market should be considered here because of critical points that can cause market failure.

## **EXPECTED CONTENTS AND SPECIFIC NOTES:**

Present, if differences exist, the charges applied for various users of infrastructure (i.e. for households or business users). Explain if there is any cross-subsidization between them. Explain legal provisions in this regard, if applicable.







Are the charges proportional to the use of the project/real consumption? Fill the text box. Extend the text box as necessary.

## **EXPECTED CONTENTS AND SPECIFIC NOTES:**

Explain the basic methodology applied for the calculation of tariffs and if these have a relation to, e.g. the bandwidth, or quality of service.

If applicable, explain if all costs related to the service provisions are included in the tariff.

If no tariffs or charges are proposed, how will operating and maintenance costs be covered? Fill the text box. Extend the text box as necessary.

## **EXPECTED CONTENTS AND SPECIFIC NOTES:**

In most cases not applicable unless the project is a closed network, solely dedicated for the use of e.g. public institutions. In such a case, where the tariffs are not implemented, the description of the financing the project during the operational phase should be clearly explained.

In some countries however, broadband services may be considered part of the services of general economic interest and part of the operating costs covered through general taxes. It should be noted however, that tariffs in projects requesting EU co-financing should reflect the real consumption and a polluter-pays-principle.







## 5.2. Socio-economic analysis

Provide a short description of methodology (key assumptions made in valuing costs and benefits) and the main findings of the socio-economic analysis. Fill the text box. Extend the text box as necessary.

## Sample content:

The economic analysis appraises the project's contribution to the economic welfare of the region or country (by taking the same approach as the financial analysis: scenario with and without the project). It is made on behalf of the whole society instead of just the owners of the infrastructure, as in the financial analysis. The key concept is the use of accounting shadow prices, based on the social opportunity cost and willingness to pay, instead of observed distorted prices.

The methodology can be summarized in five steps:

- 1. **Conversion of market to accounting prices**. CBA objective is to appraise the social value of the investment. Observed prices are often distorted (by market inefficiency), in those cases shadow (accounting) prices should be used.
  - a. **Dealing with wage distortion**: due macroeconomic imbalances (constant unemployment, labour market distortions) observed wages might not reflect the social value of working. In such cases corrections of observed wages are necessary using the conversion factors for computing shadow wages.
  - b. **Fiscal corrections**: indirect taxes (e.g. VAT), subsidies and pure transfer payments (e.g. social security payments) must be deducted. However, prices should be gross of direct taxes. Also, if specific indirect taxes/subsidies are intended to correct for externalities, then these should be included.
- 2. Monetization of non-market impacts: the second big step of the economic analysis is to include in the appraisal those project impacts that are relevant for society, but for which a market value is not available.
- 3. Inclusion of additional indirect effects (if relevant);
- 4. **Discounting of the estimated costs and benefits (Social Discounting):** The discount rate in the economic analysis of investment projects the social discount rate (SDR) reflects the social view on how future benefits and costs should be valued against present ones.
- 5. **Calculation of the economic performance indicators** (economic net present value, economic rate of return and B/C ratio).

Indicate the economic benefits that were considered (typically increased efficiency of existing services or benefits from new services) as well as the methodology and values used for the quantification of those benefits.

Indicate economic costs (e.g. environmental impact).







## **EXPECTED CONTENTS AND SPECIFIC NOTES:**

- Briefly refer to the methodology according to which the economic analysis was carried out. Refer to the relevant CBA Guidelines, which in this case are EU guidelines for CBA.
- Refer to the same incremental approach used in the case of the financial analysis (scenario with project vs. scenario without project or business-as-usual).
- Indicate how the financial costs were converted into economic costs using conversion factors when necessary and briefly explain how the conversion factors were established.
- Indicate the economic benefits that were considered (typically increased efficiency of existing services or benefits from new services) as well as the methodology and values used for the quantification of those benefits.
- Indicate economic costs (e.g. environmental impact)

## **Important Notes:**

- The economic benefits should be consistent with the project objectives.
- Check if National CBA Guidelines establish a standard methodology for the quantification of economic benefits.
- The economic analysis is to be done at shadow (accounting) prices: (i) project's inputs should be valued at their opportunity cost (e.g. opportunity cost of labour, depends on whether the worker was previously employed or not); (ii) the outputs should be valued at consumers' willingness to pay)
- Usually, financial values are not to be considered for the economic analysis except in those cases where financial values can be considered as a good proxy for the economic values. Deviations from this rule should be appropriately explained and substantiated.
- Analysis of economic benefits and costs (incl. indirect/external benefits and costs) should be conducted on incremental basis, taking into account any additional benefits and costs that the project may bring compared to the situation without the project.
- Economic analysis should be conducted for the time of the investment and of the operation of the project. Conducting analysis only for the period of operation is not correct.







Give details of main economic costs and benefits identified in the analysis together with values assigned to them. Fill in the text box. Extend the text box as necessary.

Enter all economic flows identified during the analysis.

Benefit	Unit value	Total value (in euro, discounted)	% of total benefits
		Total value	
	Unit value	(in euro,	
Cost	(where applicable)	discounted)	% of total costs

The benefits arising from bridging the digital divide between rural and urban areas can be many and can vary depending on the National and local context, for example: structure of the rural population, dominant industries and businesses, strategic economic development objectives of the local authorities and so on. These differences need to be accounted for when designing economic impact, which is why the same needs to be done on a case-by-case basis.

Each of the identified benefits needs to be quantified through the use of shadow prices, as only the quantified benefits will be included in the calculation of the economic net present value.

Please have in mind that when the scope of the project is rural areas, an important economic benefit arises from the reduction of the risk associated *with the population and businesses loss* due to migration and immigration.

The best approach in categorising the benefits is through the application of the stakeholder theory. In the concerned case there are three main stakeholders in any community: (1) the people, (2) the businesses and (3) the government. The benefits thus can be grouped according to each group. For example:

- 1. Improving the quality of life and work;
- 2. Improving the business environment; and
- 3. Improving the quality of governance.

These three categories of benefits are comprised out of many sub-variables which enable their quantification.







## 1. Improving the quality of life and work in rural areas;

The category in the context of the broadband deployment in rural areas needs to include:

- 1.1. Increasing the number of current households (people) connected to internet;
- 1.2. Increasing the number of population engaged in teleworking;
- 1.3. Increasing the number of people engaged in e-commerce activities.
- 1.4. Increasing the number of population engaged in educational activities online;

The list is not final and can be expanded.

These numbers will indicate whether the public entity will succeed in maintaining and increasing the current level of population in the rural area. The use of shadow prices to account for the benefits from the population should focus on shadow prices which will quantify the impact of the population on several levels. First, it is the direct impact on local taxes, and second is the indirect impact on the local economy that comes from the spill-overs. Third economic benefit comes from the social benefits which can create substantial social and other savings for the public entity e.g. reduced crime rates of youth, the opened channel of communication with rural inhabitants which saves costs associated with frequent visits and similar.... *The socio-economic impact analysis is a creative process.* 

As one can see from the list it is relatively easy to convert some of these variables to specific economic benefit, and difficult if not impossible to do the same for others.

## 2. Improving the business environment for current and attracting new businesses

The category in the context of the broadband deployment in rural areas needs to include variables such as:

- 2.1. Increasing the number of businesses connected to internet;
- 2.2. Increasing the number of business introducing web pages and simple use of internet in advertising purposes;
- 2.3. Increasing the number of business introducing e-commerce applications;
- 2.4. Increasing the number of online businesses;

The list is not final and can be expanded.

These numbers will indicate whether the public entity will succeed in maintaining and increasing the current number of business in the rural area. The use of shadow prices to account for the benefits from the population should focus on shadow prices which will quantify the impact of the business on several levels. First, it is the direct impact on local taxes, and second it is the indirect impact on the local economy that comes from the spill-overs. Third economic benefit comes from the social benefits which can create substantial social and other savings for the public entity as are for example







the reduced crime rates due to increased employment and similar....*The socio-economic impact analysis is a creative process.* 

## 3. Improving the quality of governance.

The category in the context of the broadband deployment in rural areas needs to include variables as:

- 3.1. Increasing the number of population with access to internet;
- 3.2. Increasing the number of population using the e-government services;
- 3.3. Increasing the number of population engaged in educational activities online;

The list is not final and can be expanded.

These numbers will indicate whether the public entity will succeed in maintaining and increasing the reach and authority of the state in rural areas. The use of shadow prices to account for the benefits should focus on the state savings arising from the improved internet access of its citizens.

## Main indicators of the economic analysis

Each of the identified and quantified variables becomes part of an investment model which quantifies the benefits arising from the project in its life span. The rates need to be calculated and presented in the table to show the actual benefits of the project for the community in question.

Main parameters and indicators	Values
1. Social discount rate (%)	
2. Economic rate of return (%)	
3. Economic net present value (in euro)	
4. Benefit-cost ratio	

## **Employment effects of project**

Provide an indication of the number of jobs to be created (expressed in terms of full- time equivalents (FTE)). Please have in mind that the section only covers direct and indirect employment associated *with the implementation of the project,* not the subsequent operations i.e. the impact of the service on the community. The latter has already been cover under economic impact.







Give details on main economic costs and benefits identified in the analysis together with values assigned to them. Fill the text box. Extend the text box as necessary.

Number of jobs directly created:	No (FTE) (A)	Average duration of these jobs (months) (B)
1. During implementation phase		
2. During operational phase		

[NB: indirect jobs created or lost are not sought for public infrastructure investments.] In case of permanent jobs, instead of duration in months, type "permanent".

Identify the main non-quantifiable / non valuable benefits and costs. Fill in the text box. Extend the text box as necessary.

Sample content	
COSTS	%
Administrative and project documentation before the	
beginning of the construction phase of the operation	9
Costs related to authorisations and permissions to	
execute the project	2,5
Building works (digging, laying pipes, manholes, antennae	
poles, etc.)	32
Passive infrastructure execution costs (cabling, splicing,	
measurements, etc.)	23
Cost of acquisition or setting up the spaces for network's	
primary nodes	11
Cost of materials and passive equipment	2
Active equipment costs	1
Technical supervision of the building phase	5,5
Surveying and recording of the works for public utility	14
cadastre	
SUM	100

The table above shows the average arrangements for the project costs in building fibre network in Slovenia. The division of these costs between public and private partner depends on the PPP model is chosen. It could also be that not all costs are divided in the same percentage. Usually long-term costs and legal costs are covered by the public partner, and short-term and economic costs by the private partner.







## **EXPECTED CONTENTS AND SPECIFIC NOTES:**

- Briefly indicate if there are any other relevant economic benefits that were not considered in the analysis due to the difficulties in assigning them the monetary values.
- In any case, the economic benefits considered should be sufficient to ensure ENPV>0, so the purpose of non-quantifiable benefits in this section is just to reinforce the conclusion that the project is really worth financing.

# 5.3. Risk and sensitivity analysis

Provide a short description of the methodology and a summary of the results. Fill in the text box. Extend the text box as necessary.

## Sample content

**Sensitivity analysis** aims at identifying the project's critical variables. This is done by letting the project variables vary according to a given percentage change and observing the subsequent variations in both financial and economic performance indicators. Variables should be changed one at a time, while keeping the other parameters constant. The Guide then suggests considering as "critical" those variables for which a 1% variation (positive or negative) gives rise to a corresponding variation of 5% in the NPV's base value. Different criteria can, however, be adopted. Arbitrarily chosen percentage changes are not necessarily consistent with the variables' potential variability. The calculation of the switching value scan reveals interesting information by indicating what percentage change in the variables would make the NPV (economic or financial) equal zero.

**Risk analysis** assessing the impact of given percentage changes in a variable on the project's performance indicators does not say anything about the probability with which this change may occur. Risk analysis deals with this. By assigning appropriate probability distributions to the critical variables, probability distributions for the financial and economic performance indicators can be estimated. This enables the analyst to provide interesting statistics on the project's performance indicators: expected values, standard deviation, coefficient of variation, etc.

It should be noted that while it is always possible to do a sensitivity analysis, the same cannot be said for a risk analysis. In some cases (e.g. lack of historical data on similar projects) it may prove rather difficult to come up with sensible assumptions on the critical variables' probability distributions. In such cases, a qualitative risk assessment should at least be done to support the results of the sensitivity analysis.

## **EXPECTED CONTENTS AND SPECIFIC NOTES:**

• Briefly refer to the purpose of the sensitivity and risk analysis, which is assessing the probability that a project will achieve a satisfactory performance.







- Briefly describe the methodology used for the sensitivity and risk analysis and different steps established by the CBA Guidelines (results are presented in the following sections)
- Indicate how the results of the risk and sensitivity analysis were taken into account in the design of the project and what are the measures implemented to mitigate the risks (for example, higher contingencies if the project investment costs is a key variable and has a significant impact on FNPV/K and ENPV).

## 5.3.1. Sensitivity analysis

State the percentage change applied to the variables tested. Fill in the text box. Extend the text box as necessary.

## Sample content

**Sensitivity analysis** is the study of how the uncertainty in the output of a mathematical model or system (numerical or otherwise) can be apportioned to different sources of uncertainty in its inputs. A related practice is uncertainty analysis, which has a greater focus on uncertainty quantification and propagation of uncertainty. Ideally, uncertainty and sensitivity analysis should be run in tandem.

Sensitivity analysis can be useful for a range of purposes, including:

- Testing the robustness of the results of a model or system in the presence of uncertainty.
- Increased understanding of the relationships between input and output variables in a system or model.
- Uncertainty reduction: identifying model inputs that cause significant uncertainty in the output and should therefore be the focus of attention if the robustness is to be increased (perhaps by further research).
- Searching for errors in the model (by encountering unexpected relationships between inputs and outputs).
- Model simplification fixing model inputs that have no effect on the output, or identifying and removing redundant parts of the model structure.
- Enhancing communication from modellers to decision-makers (e.g. by making recommendations more credible, understandable, compelling or persuasive).
- Finding regions in the space of input factors for which the model output is either maximum or minimum or meets some optimum criterion (see optimization and Monte Carlo filtering).

Taking an example from economics, in any budgeting process there are always variables that are uncertain. Future tax rates, interest rates, inflation rates, headcount, operating expenses and other variables may not be known with great precision. Sensitivity analysis answers the question, "if these variables deviate from expectations, what will the effect be (on the business, model, system, or whatever is being analysed), and which variables are causing it?"







Present the estimated effect on results of financial and economic performance indexes. Enter all percentages rounded to one decimal place. Copy values from the accompanying excel file.

Variable tested	Financial Net Present Value variation	Economic Net Present Value variation

#### Notes on calculation of the required indicators:

• The variation of the Financial Rate of Return (FRR/K after Community assistance) is entered in absolute terms and calculated as follows:

[FRR/K when variable increases (decreases) 1%] - [FRR/K of base case scenario]

• The variation of the Financial Net Present Value (FNPV/K after Community assistance) is entered in relative terms and calculated as follows:

[FNPV/K when variable increases (decreases) 1%] / [FNPV/K of base case scenario] -1

• The variation of the Economic Rate of Return (ERR) is entered in absolute terms and calculated as follows:

[ERR when variable increases (decreases) 1%] - [ERR of base case scenario]

• The variation of the Economic Net Present Value (ENPV) is entered in relative terms and calculated as follows:

[ENPV when variable increases (decreases) 1%] / [ENPV/K of base case scenario] -1







Which variables were identified as critical variables? State which criteria have been applied. Fill in the text box. Extend the text box as necessary.

## **EXPECTED CONTENTS AND SPECIFIC NOTES:**

Typically, the variables to consider are: future demand, revenues, investment costs, operation and maintenance costs, replacement costs due to technological development,; and for economic variables: e.g. investment cost of a specific component; tariffs; bandwidth; conversion factors for the quantification of economic benefits.

Based on the table above, indicate for which of the variables a variation of their value of 1% results in a variation of more than 1 percentage point in the base case FRR/K of ERR or more than 1% in the value of the base case FNPV/K or ENPV.

Which are the switching values of the critical variables? Fill in the text box. Extend the text box as necessary.

## Sample content

Three categories are considered as critical variables:

- 1. Price dynamics parameters:
  - Rate of inflation- High elasticity
  - Change of personnel costs- Intermediate elasticity
  - Change of energy prices- Low elasticity
  - Change of prices of goods and services- Low elasticity
- 2. Demand data parameters:
  - Specific consumption- High elasticity
  - Rate of demographic growth- Low elasticity
  - Volume of traffic- High elasticity
- 3. Investment costs parameters:
  - Hourly labour construction costs- High elasticity

Categories 1 and 3 can be shifted to the private partner via turn-key project assignment. Proper







guarantees must be assured (bank warranty usually) from the private partner to the public, in case something goes wrong, another private partner can be chosen, and additional costs covered by the warranty.

## **EXPECTED CONTENTS AND SPECIFIC NOTES:**

For each of the key variables identified above, indicate what is the variation (in percentage) required to make the FNPV or ENPV = 0

## 5.3.2. Risk analysis

Describe the probability distribution estimate of the project's financial and economic performance indexes. Provide relevant statistical information (expected values, standard deviation). Fill in the text box. Extend the text box as necessary.

## Sample content

By assigning appropriate probability distribution to the critical variables, probability distribution for the financial and economic performance indicators can be estimated. This enables analysts to provide interesting statistics on the project's performance indicators: expected values, standard deviation, coefficient of variation etc.

## Quantitative Risk Analysis:

Having established the probability distributions for the critical variables, it is possible to proceed with the calculation of the probability distribution of the FRR or NPV of the project. For this purpose, the use of the Monte Carlo method is suggested. The method consists of the repeated random extraction of a set of values for the critical variables, taken within the respective defined intervals, and then calculating the performance indices for the project (FRR or NPV) resulting from each set of extracted values. By repeating this procedure for a large enough number of extractions (generally no more than a few hundred) one can obtain a pre-defined convergence of the calculation as the probability distribution of the FRR or NPV.

## Qualitative Risk Analysis:

The risk analysis should also include a qualitative risk analysis which lists the possible reasons, for say, cost increase (i.e. price increases in the case of investment cost, higher demand in the case of operating cost). Possible impacts on the project should be addressed (listing of the main risks with highest probability of occurrence) and mitigation measures provided.







When limited or no information of probability distribution is available a qualitative risk analysis could be accepted. National guidelines should be consulted if qualitative risk analysis is considered appropriate in a situation of a limited availability of data. In such case it is recommended to provide reference to the national guidelines and provide explanation why quantitative analysis would not be fully feasible for this type of a project.

## **EXPECTED CONTENTS AND SPECIFIC NOTES:**

## **Quantitative Risk Analysis:**

(Detailed) risk analysis is a condition for eligibility of the contingencies (see Working document 4.) EC Guidance requests quantified risk analysis based on sensitivity analysis: for variables which proved to be critical, a probability distribution should be established and simulated (Monte Carlo) in order to calculate the expected values of economic and financial performance indicators. Beneficiary is requested to present assumptions (form of probability distribution, applied parameters) and results of risk simulation (probability distribution of NPV: most likely value, % probability for negative result, % probability of economic result being in certain range).

## **Qualitative Risk Analysis:**

The risk analysis should also include a qualitative risk analysis which lists the possible reasons, for e.g., cost increase (i.e. price increases in the case of investment cost, higher demand in the case of operating cost). Possible impacts on the project should be addressed (listing of the main risks with highest probability of occurrence) and mitigation measures provided.

When limited or no information of probability distribution is available a qualitative risk analysis could be accepted. National guidelines should be consulted if qualitative risk analysis is considered appropriate in a situation of a limited availability of data. In such case, it is recommended to provide reference to the national guidelines and provide explanation why quantitative analysis would not be fully feasible for this type of project.

## 5.4. Analysis of the environmental impact

## How does the project:

- a) contribute to the objective of environmental sustainability (European climate change policy, halting loss of biodiversity, other ...);
- b) respect the principles of preventive action and that environmental damage should as a priority be rectified at source;







c) respect the "polluter-pays" principle.

## Fill in the text box. Extend the text box as necessary.

## **EXPECTED CONTENTS AND SPECIFIC NOTES:**

Give a separate and distinct answer to each point from a) to c). Be concise and creative: seek the answers in the project description but do not repeat paragraphs from the text already inserted in different previous sections. Reformulate them to strictly answer the questions.

## For question a):

Use the related OP (each OP contains references to the sustainable development objectives) and/or Agenda 21 and The Rio Declaration (1992), Europe 2020 Strategy (2010), review of the EU Sustainable development strategy (2006), Communication from the EC on a Digital Agenda for Europe (2010), Communication from the EC on Better Access for rural areas to modern ICT (2009) and Communication from the EC on mobilising Information and Communication Technologies to facilitate the translation to an energy-efficient, low-carbon economy (2009). Explain how the Project complies with the European policy and legislation in the area of ICT development and contributes to meeting the policies in the area of environmental and sustainable development by (use as applicable):

- enabling resource and energy efficiency and efficient economy;
- supporting green technologies and contribute to the reduction of negative impacts on the environment;
- creating sustainable communities and promoting green education;
- facilitating environmental protection and social cohesion, etc.

Show that the project does not have any long-lasting negative impact on the environment by referring to technologies to be employed in the execution of the project and resources needed in the operation of the ICT.

## For question b):

 Refer to the requirements of the Directive 2009/140/EC on common regulatory framework, access to and interconnection of as well as on authorisation of electronic communications networks and services- monitor any negative effects on the environment and landscape and minimize any such effects.







Refer to the requirements of the EIA Directive 85/337/EEC (as amended), the Habitats' 92/43/EEC and Birds' 2009/147/EC Directives. Though the project is not directly a subject to the environmental impact assessment (EIA) procedure, there may be a need to carry out screening in order to assess if there is a likelihood of significant negative impact on NATURA 2000 sites. Provide information on the procedure, if applicable. Provide information how the screening for the likelihood of significant negative impact on Natura 2000 sites, protected habitats and species has been or will be carried out (by who and when).

## For question c):

• Explain that the project developer is responsible for remediation of any residual environmental damage, if such damage occurs despite mitigation measures applied.

#### **Consultation of environmental authorities**

Have the environmental authorities likely to be concerned by the project been consulted by reason of their specific responsibilities?



If yes, please give name(s) and address(es) and explain that authority's responsibility. Fill the text box. Extend the text box as necessary.

#### **EXPECTED CONTENTS AND SPECIFIC NOTES:**

Provide information on formal as well as informal consultation, if any, during EIA procedure, if applicable and in relation to the Natura 2000 screening. Use a tabular format (authority, address, responsibility) in case of many authorities and procedures (if applicable).

Do not insert here the information on the consultations with NGOs.

If no, please give reasons: N/A








#### **Environmental Impact Assessment**

Has the development consent already been given to this project?



#### **EXPECTED CONTENTS AND SPECIFIC NOTES:**

- The YES box should be ticked only when the development consent (e.g. construction permit) was issued.
- Depending on the national requirements, the project may need more than one development consent (e.g. construction permit). If for the main project component, the development consent was issued until the AF was submitted to the EC, then the Applicant may tick the YES answer.
- The development consent is usually preceded by the issuance of the EIA Decision/ opinion/ statement. Thus, a text mentioning any permits needed to get the development consent may be inserted here. Provide the date(s) of its (their) issuance and the name(s) of the authority (authorities) responsible for its (their) issuance.

#### If yes, on which date?

#### DD/MM/YYYY

Insert the date of the development consent(s) issuance. Information must be correlated to the rest of the document.

#### If no, when was the formal request for the development consent introduced?

#### DD/MM/YYYY

#### **EXPECTED CONTENTS AND SPECIFIC NOTES:**

Insert the date when the formal request for the last development consent was or will be introduced.

#### By which date is the final decision expected?

#### DD/MM/YYYY

#### **EXPECTED CONTENTS AND SPECIFIC NOTES:**

Insert the date when the last development consent is expected to be issued.







Specify the competent authority or authorities which have given or will give the development consent. Fill in the text box. Extend the text box as necessary.

## **EXPECTED CONTENTS AND SPECIFIC NOTES:**

Make a distinction between environmental competent authorities and authority/authorities competent for issuing the development consent.

## Application of Council Directive 85/337/EEC on Environmental Impact Assessment (EIA ) 11

## **EXPECTED CONTENTS AND SPECIFIC NOTES:**

- The EIA Directive 85/337/EC (with amendments) does not contain ICT category of projects which requires screening for or EIA itself.
- However, if EIA procedure is carried out, use a table in order to provide the required information about the EIA stages, decisions, information of the public, public consultation. Such a table can be inserted at the end of section F.3.2 and reference to it will be made in the answers given to the following questions, upon the case. EIA procedure for ICT projects may be required in case of the likelihood of significant negative impacts have been established on Natura 2000 sites.

#### Is the project a class of development covered by:

Annex I to that Directive

Annex II to that Directive

Neither of the two annexes

## **EXPECTED CONTENTS AND SPECIFIC NOTES:**

Ask the competent environmental protection authority under which Annex of the EIA Directive your project is included (in case you have any doubts how to answer this question)

When covered by Annex I to that Directive, include the following documents:

- (a) the information referred to in Article 9(1) of that Directive;
- (b) the non-technical summary of the Environmental Impact Study carried out for the project;







(c) information on consultations with environmental authorities, the public concerned and, if applicable, with other Member States.

ICT projects are not in Annex I of the EIA Directive. Leave it blank

When covered by Annex II to that Directive, has an Environmental Impact Assessment been carried out for this project?

Yes

(if yes, include the necessary documents)

Nо

If no, explain the reasons and give the thresholds, criteria or case by case examination carried out to reach the conclusion that the project has no significant environmental effects. Fill in the text box. Extend the text box as necessary.

## **EXPECTED CONTENTS AND SPECIFIC NOTES:**

The Applicant should:

- In some countries (e.g. Poland) EIA procedure can be triggered by the likelihood of significant negative impacts on Natura 2000 sites. If such screening took place, include a brief explanation why the screening stage of the EIA procedure according to the national legal provisions was needed.
- Attach a copy of the Screening Decision and of any relevant documents which sustain the explanations inserted above; such documents may include, if applicable, the filled in check list described in the EC Methodological guidance.
   (http://ac.ouropa.ou/opuiropment/pature/pature2000/mapagement/desc/art6/pature\_200/mapagement/desc/art6/pature\_200/mapagement/desc/art6/pature\_200/mapagement/desc/art6/patur

(http://ec.europa.eu/environment/nature/natura2000/management/docs/art6/natura\_200 0\_assess\_en.pdf).

Application of the Strategic Environmental Assessment Directive 2001/42/Ec of the European Parliament and of the Council 13 (Sea-Directive)

Does the project result from a plan or programme falling within the scope of the SEA Directive?

Nо







#### If no, please provide a short explanation. Fill the text box. Extend the text box as necessary.

## **EXPECTED CONTENTS AND SPECIFIC NOTES:**

Example:

"The project results from the Regional Operational Programme (ROP 2007 – 2013), priority axes X (information society) approved by (... ...) on (... ...). A SEA was carried out and the SEA Report was published in [X year]. The internet link is (.......)". The competent environmental authority should be consulted in order to answer this section.

Other relevant strategic documents and their SEAs are national and regional development plans and programmes and land use plans where ICT projects are being further elaborated.

Yes



If yes, in order to appreciate if wider potential cumulative effects of the project have been addressed, please provide either an internet link to or an electronic copy of the non-technical summary of the Environmental Report carried out for the plan or programme.

## Assessment of effects on NATURA 2000 Sites

The applicant should make a distinction between the different situations:

- A screening stage of the assessment of effects on Natura 2000 sites was carried out and the Appropriate Assessment was not deemed as necessary (a screening decision may exist or a Declaration should be requested. See more guidance further),
- An appropriate assessment was carried out (an EIA decision should exist with conclusions on Natura 2000 assessment).

Depending on the choice of the above situation, the Applicant will mark YES or NO as an answer.







Is the project likely to have significant negative effects on sites included or intended to be included in the NATURA 2000 network?

Yes



If yes, please provide a summary of the conclusions of the appropriate assessment carried out according to Article 6(3) of Council Directive 92/43/EEC15. Fill the text box. Extend the text box as necessary.

## **EXPECTED CONTENTS AND SPECIFIC NOTES:**

Depending on the provisions of the national legislation, the report on the Appropriate Assessment as required by the Habitats' Directive may be a separate document attached to the EIA Report, or a separate chapter/sub-chapter included in the EIA Report.

The Applicant is required to identify the conclusions of this document and to insert them in a text box in the Application form.

In case compensation measures were deemed necessary according to Article 6 (4), please provide a copy of the form "Information on projects likely to have significant negative effect on NATURA 2000 sites, as notified to the Commission (DG Environment) under Directive 92/43/EEC16". Fill in the text box. Extend the text box as necessary.

## **EXPECTED CONTENTS AND SPECIFIC NOTES:**

- The Applicant may include a brief description of the compensatory measures in the text box which describes the conclusions of the Appropriate Assessment.
- The Applicant should ask the competent environmental authority to provide a copy of the form "Information on projects likely to have significant negative effect on NATURA 2000







sites, as notified to the Commission (DG Environment) under Directive 92/43/EEC".

Nо



If no, attach a completed Appendix I declaration filled in by the relevant authority.

## **EXPECTED CONTENTS AND SPECIFIC NOTES:**

Applicants should ask for the Declaration from the competent environmental authority. The Declaration should be based on the standard format provided in the Application form. The Declaration itself should cover the following issues for each Natura 2000 site:

- Name, location (distance to the project boundaries should be clearly indicated on the map);
- Site's conservation objectives (for which the site was included in the Natura 2000 network);
- Information on the appropriate assessment screening procedure carried out (by who, when);
- Conclusions of the screening and justification i.e. why the project is not likely to have significant negative effects on sites included or intended to be included in the Natura 2000 network, either individually or in combination with other projects.
- The map attached to the Declaration should be dated and stamped by the competent environmental protection authority.

## Additional environmental integration measures

Does the project envisage, apart from Environmental Impact assessment, any additional environmental integration measures (e.g. environmental audit, environmental management, specific environmental monitoring)?



If yes, specify

Fill the text box. Extend the text box as necessary.







## **EXPECTED CONTENTS AND SPECIFIC NOTES:**

Applicants might refer to Environmental management system, if such was provided by the Project Feasibility or other relevant study, relevant operational programme, etc. Among others, measures identified there may include regeneration and environmental monitoring.

## Cost of measures taken for correcting negative environmental impacts

If included in total cost, estimate the proportion of cost of measures taken to reduce and/or to compensate for negative environmental impacts

%



Explain briefly. Fill the text box. Extend the text box as necessary.

## **EXPECTED CONTENTS AND SPECIFIC NOTES:**

Information provided here should be consistent with the information provided elsewhere in the Application form.

In case of projects in the areas of water, waste-water and solid waste:

Explain whether the project is consistent with a sectoral/integrated plan and programme associated with the implementation of Community policy or legislation17 in those areas. Fill in the text box. Extend the text box as necessary.







# 5.5. PPP4Broadband treatment based on ESA95

## PPP balance sheet based on ESA95

Each specific PPP4Broadband model needs a fixed allocation of the risks to the balance sheets of the Private or Public actors, where the values based on specific PPP Project will be included.

## Template PPP balance sheet based on ESA95

A sample balance sheet for Eurostat for a PPP project is included in the excel worksheet and should be copied here.







# 6. PPP PROJECT TENDER PREPARATION

# 6.1. PPP4Broadband procurement model

Procurement definition: Each PPP4B Model has to be defined by the usage of 1 single procurement procedure (from 4 possible + concession): concession, open dialogue, restricted dialogue, negotiated dialogue and competitive dialogue. During WP3 we will discuss all of them to shortlist the most appropriate one in the following phases of the project.

A definition of award criteria (including scoring and ranking respectively), and a definition of bidding rules for discussion with bidders during the bidding process for Negotiated Procedure and Competitive Dialogue will be defined in WP3 during group work.

# 6.2. PPP4Broadband detailed project time plan

A draft PPP project time plan is included in the excel worksheet.

A template for this section will be in fact developed during the national customisation of the proposed PPP4B Models (WP4). Based on a selected procurement method and national legislation a detailed time plan of PPP project procurement will be developed by each partner. A project time plan could vary from country to country, but on the other hand can be the same in one country for more PPP4Broadband models. End date for a plan is the date of the signature of the Contract between the winning bidder and the procurer.

## 6.2.1. Project timetable

Provide the timetable for the development of the overall project. Where the application concerns a project stage, clearly indicate in the table the elements of the overall project for which assistance is being sought by this application:

	Start date (A)	Completion date (B)
1. Feasibility studies:	dd/mm/yyyy	dd/mm/yyyy
2. Cost-benefit analysis (including financial analysis):	dd/mm/yyyy	dd/mm/yyyy
3. Environmental impact assessment:	dd/mm/yyyy	dd/mm/yyyy







4. Design studies:	dd/mm/yyyy	dd/mm/yyyy
5. Preparation of Tender documentation:	dd/mm/yyyy	dd/mm/yyyy
6. Expected launch of tender procedure(s)*	dd/mm/yyyy	
7. Land acquisition:	dd/mm/yyyy	dd/mm/yyyy
8. Construction phase / contract:	dd/mm/yyyy	dd/mm/yyyy
9. Operational phase:	dd/mm/yyyy	

## \* Specify for each tender

Please attach a summary schedule of the main categories of works (i.e. a Gantt chart where available).

## 6.2.2. Project maturity

Describe the project timetable in terms of the technical and financial progress and current maturity of the project under the following headings:

Technical - feasibility studies, etc.

Fill in the text box. Extend the text box as necessary.

## **EXPECTED CONTENTS AND SPECIFIC NOTES:**

This section should provide information on:

- Technical maturity by listing all the technical studies and designs that have been undertaken for the specific project;
- Level of design detail and completion dates;
- Preparation of tender documents.







Administrative – authorisations, EIA, land purchase, invitations to tender, etc.

Fill the text box. Extend the text box as necessary.

## **EXPECTED CONTENTS AND SPECIFIC NOTES:**

Administrative maturity should be presented by listing all authorizations (e.g. development consents, construction permits) that need to be obtained and actual or expected date when the authorizations were or will be obtained.

Refer to the status of the following (as applicable in accordance with the national legislation): EIA Decision/ Opinion/ Statement / Natura 2000 Declaration, localization decisions, planning permission(s), invitations to tender, construction permit(s), local decisions as regards the project approval, project implementation structure, etc.; if the case, indicate any updates of these authorisations, approvals, etc.; where certain authorisations have not been issued yet, please indicate an estimated timeframe; insert information consistent with the one given in section F.

Concerning tender procedures it is recommended to explain the current status and possible delays (e.g. appeals, possible re-tendering, etc.). Form of contract should be indicated.

Financial - commitment decisions in respect of national public expenditure, loans requested or granted, etc. - give references).

Fill the text box. Extend the text box as necessary.

## **EXPECTED CONTENTS AND SPECIFIC NOTES:**

Refer to any relevant decisions on national co-financing indicating various financing sources and their







shares. If possible a reference to the national budget or other long-term planning and financing documents should be provided. This should cover the implementation phase as well as the operational phase of the project (i.e. funding of operations).

# If the project has already started, indicate the current state of works. Fill the text box. Extend the text box as necessary.

## **EXPECTED CONTENTS AND SPECIFIC NOTES:**

In case the project has already started indicate which works have already been done and to what extent (in percentage of completed works). If the project is implemented through more than 1 contract, information should be provided for each contract separately.

## 6.3. PPP4Broadband draft contract

PPP project draft contract template will be developed by Working Groups in WP3, containing at least the following:

- Project definition objectives and performances, rights, obligations of contracting parties (taken from the project definition chapter)
- Risk allocation between parties (taken from Risk assessment and allocation chapter)
- Service level agreement part (taken from Technical definition chapter)
- Payment mechanisms; including penalties or bonuses (taken from Affordability chapter)

The template will be further strongly customized by each Project partner during the National Customisation of PPP4Broadband Models in WP4 to follow national legislation in (at least) the following aspects:

- Modification of previous section ( if necessary based on national legislation)
- Definition of: procedure for modification of PPP service, securities and insurances, terms of contract, disputes resolving, termination conditions
- Additional parts requested by national legislation







# 7. PPP PROCUREMENT PROCESS

# 7.1. Procurement notice & Shortlisting

Procurement notice developed by Working Groups will be basic content definition following EU directive for selected procurement process and can be the same for various PPP4B models.

Procurement notice will be further developed during National Customisation by each PP to fulfil national legislative (eventually broadband market) specifics.

Procurement notice publishable in national procurement journals + OJEU will be prepared in later phases.

## Technical qualification criteria

Evaluation criteria and calculation of scoring

- Evaluation criteria for pass/fail evaluation
- Methodology and matrix for calculation of scoring of received proposals

(Pre-qualification) template / questionnaire

Recommended technical qualification criteria which have been fulfilled by shortlisted bidders to secure that they have capacities to implement PPP project is part of WP3.

## Shortlisting

Scoring part of template will be developed later (includes technical and business-model related issues). Some requested pre-qualification criteria (generally: business, financial capacities, HR capacities and eventually legal basis) will be added in later phases.

Shortlist of bidders for the invitation for the tender will be prepared in later phases. Final pre-qualification report for PPP project will be prepared in later phases.

## 7.2. Procurement process

To ensure that the cost of the public service is effectively minimised it is necessary not only to avoid overcompensation, but also to entrust the service to the most efficient operator, the latter being a necessary complement to the former condition. Therefore, the SGEI compensation should in principle be granted through an open, transparent, non-discriminatory tender requiring all candidate







operators to define in a transparent manner the profitable and non-profitable areas, estimate the expected revenues and request the corresponding amount of compensation that they consider strictly necessary, avoiding any risk of overcompensation. A tender organised under such conditions should guarantee that the fourth condition set out in Altmark is fulfilled. However, according to the Altmark judgment itself, even if "the undertaking which is to discharge public service obligations, in a specific case, is not chosen pursuant to a public procurement procedure which would allow for the selection of the tenderer capable of providing those services at the least cost to the community" the service will still be considered to comply with the fourth Altmark condition if, "the level of compensation [is] determined on the basis of an analysis of the costs which a typical undertaking, well run and adequately provided with means ...so as to be able to meet the necessary public service requirements, would have incurred in discharging those obligations, taking into account the relevant receipts and a reasonable profit for discharging the obligations".

In the case of broadband there are many variables that qualify a project: quality of service, aid amount, aid intensity, geographical coverage, chosen technical means, price to users, etc.

According to the ECJ, when the chosen procedure is not based only on the lowest price but on multiple awarding criteria ('the most economically advantageous tender') those criteria must be 'linked to the subject-matter of the contract, do not confer an unrestricted freedom of choice on the authority,... expressly mentioned in the contract documents or the tender notice, and comply with all the fundamental principles of Community law, in particular the principle of non-discrimination'.

If aid is to be excluded, the procedure must offer sufficient guarantees that the choice reflects the 'best value for money' for the tendering public authority. In Pyrénées-Atlantiques, the Commission accepted that the fourth Altmark criterion was satisfied because the selection was not mainly based on qualitative criteria, but was made on quantifiable elements and the choice between the two final offers reflected the lowest amount and intensity of aid.

The procurement process and the necessary documentation is subject to national legislation. Please refer to MA and national experts.

# 7.3. Tender documentation

Tender documentation should include:

- Basic tender information for bidders including instruction for bidder about bid preparation, submission and requested content about final bidding proposal
- Clear definition of evaluation criteria

Tender documentation is national-specific, please refer to MA and national experts.







- 8. SOURCES
- 1. <u>http://ec.europa.eu/regional\_policy/sources/docoffic/2007/working/wd4\_cost\_en.pdf</u> Guidance on the methodology for carrying out cost-benefit analysis WD4, page 5-11
- <u>http://ec.europa.eu/regional\_policy/sources/docgener/presenta/broadband2011/broadban</u> <u>d2011\_en.pdf</u> Guide to broadband investment 2011, page 42-47
- <u>https://www.econstor.eu/dspace/bitstream/10419/56429/1/630589232.pdf</u>
   Public-Private Partnership in Infrastructure Development Case Studies from Asia and Europe; page9-11.
- 4. <u>http://eur-lex.europa.eu/LexUriServ/LexUriServ.do?uri=OJ:C:2013:025:0001:0026:EN:PDF</u> EU Guidelines for the application of State aid rules in relation to the rapid deployment of broadband networks (2013/C 25/01)
- www.eib.org/epec/resources/guide-to-guidance-en.pdf
   The Guide to Guidance; How to Prepare, Procure and Deliver PPP Projects (EIB, EPEC
- www.jaspers-europainfo.org/images/stories/food/KEW\_WORKINGPAPERS/Major\_Projects\_Application\_Form\_An nex\_XXI\_Broadband.pdf Guide for major projects (broadband) - Application Form / Annexe XXI, JASPERS Programme.
- http://www.jaspers-europa info.org/images/stories/food/KEW\_WORKINGPAPERS/6.\_Broadband\_Guidelines.pdf State aid in broadband infrastructures projects
- <u>http://eur-lex.europa.eu/LexUriServ/LexUriServ.do?uri=OJ:C:2013:025:0001:0026:EN:PDF</u> EU Guidelines for the application of State aid rules in relation to the rapid deployment of broadband networks